## **HP Operations Orchestration**

# Application Program Interface (API) Guide

Version 10.51

Document Release Date: December 2015 Software Release Date: December 2015



#### Legal Notices

#### Warranty

The only warranties for HP products and services are set forth in the express warranty statements accompanying such products and services. Nothing herein should be construed as constituting an additional warranty. HP shall not be liable for technical or editorial errors or omissions contained herein.

The information contained herein is subject to change without notice.

#### Restricted Rights Legend

Confidential computer software. Valid license from HP required for possession, use or copying. Consistent with FAR 12.211 and 12.212, Commercial Computer Software, Computer Software Documentation, and Technical Data for Commercial Items are licensed to the U.S. Government under vendor's standard commercial license.

#### Copyright Notice

© Copyright 2015 Hewlett-Packard Development Company, L.P.

#### Trademark Notices

Adobe™ is a trademark of Adobe Systems Incorporated.

Microsoft® and Windows® are U.S. registered trademarks of Microsoft Corporation. UNIX® is a registered trademark of The Open Group.

This product includes an interface of the 'zlib' general purpose compression library, which is Copyright © 1995-2002 Jean-loup Gailly and Mark Adler.

#### **Documentation Updates**

The title page of this document contains the following identifying information:

- Software Version number, which indicates the software version.
- Document Release Date, which changes each time the document is updated.
- Software Release Date, which indicates the release date of this version of the software.

To check for recent updates or to verify that you are using the most recent edition of a document, go to: http://h20230.www2.hp.com/selfsolve/manuals

This site requires that you register for an HP Passport and sign in. To register for an HP Passport ID, go to: http://h20229.www2.hp.com/passport-registration.html

Or click the New users - please register link on the HP Passport login page.

You will also receive updated or new editions if you subscribe to the appropriate product support service. Contact your HP sales representative for details.

#### Support

Visit the HP Software Support Online web site at: https://softwaresupport.hp.com/

This web site provides contact information and details about the products, services, and support that HP Software offers.

HP Software online support provides customer self-solve capabilities. It provides a fast and efficient way to access interactive technical support tools needed to manage your business. As a valued support customer, you can benefit by using the support web site to:

- Search for knowledge documents of interest
- Submit and track support cases and enhancement requests
- Download software patches
- Manage support contracts
- Look up HP support contacts
- Review information about available services
- Enter into discussions with other software customers
- Research and register for software training

Most of the support areas require that you register as an HP Passport user and sign in. Many also require a support contract. To register for an HP Passport ID, go to:

http://h20229.www2.hp.com/passport-registration.html

To find more information about access levels, go to:

http://h20230.www2.hp.com/new access levels.jsp

HP Software Solutions Now accesses the HPSW Solution and Integration Portal Web site. This site enables you to explore HP Product Solutions to meet your business needs, includes a full list of Integrations between HP Products, as well as a listing of ITIL Processes. The URL for this Web site is <a href="http://h20230.www2.hp.com/sc/solutions/index.isp">http://h20230.www2.hp.com/sc/solutions/index.isp</a>

## **Table of contents**

Introduction	£
REST API Versions	θ
Deprecated API's	6
Basic Concepts	6
RESTful APIs	θ
Integration Use Case	6
Process implementation	
Basic Authentication	<u> </u>
Permissions	<u> </u>
CSRF Protection in HP 00 10.x	10
Backward Compatibility With HP 00 9.x APIs	13
Changes in HP 00 version 10.51	17
REST APIs	18
Flow Execution	19
Get Executions Summary (with pagination and filtering)	19
Get Execution Summary	22
Get Execution Step Count	23
Get Execution Steps (with Pagination and Filtering)	24
Get a Single Execution Step	30
Get Execution Steps as a CSV File	31
Execution Pauses	32
Get Execution Log	36
Change the Status of an Execution	38
Execute a Flow by UUID	41
Ad-hoc Flow Execution	43
Flow Execution Status	44
Flow Input	45
Purge Debugger Execution Events	48
Purge Execution Step Data, Inputs and Outputs	49
Delete StepLog data	50
Flow Library	51
Get Flows Library	51
Read Next Level of Library Tree	53
Get Flow Details	54
Get Flow Inputs	55
Get Flow Outputs	56
Get Flow Settings	57
Update Flow Settings	58
Scheduler	59
Create New Flow-Schedule	59
Enable or Disable Flow-Schedule	62
Delete Flow-Schedule	63

Get Flow-Schedules	64
Get Flow-Schedule Details	66
Update Flow-Schedule	67
Dashboard	68
Get Statistics	68
Deployment	70
Deploy Content Packs	70
How can I deploy content packs with progress?	72
Create Deployments	72
Upload the Deployment Process File	73
Run a Specific Deployment Process / Delete Process	75
Get the Deployment Process Object	76
Delete Content Pack from Deployment Process	78
Deleting Content Packs	78
Adding Content Pack Files for Deleting	79
Roll Back Last Deployment	79
Content Packs	80
Get Content Packs	81
Get Single Content Pack Details	83
Get Content Pack Contents Tree	84
Get Content Pack Statistics	87
Get Content Pack Changes	89
Configuration Items	91
Get a Configuration Item (content)	91
Get Configuration Items by type (content)	93
Get All Configuration Items (content)	94
Set a Configuration Item's value (content)	95
Delete a Configuration Item (content)	96
Get Content Configuration tree	97
Get Configuration Item Details	98
Audit	99
Get Audit Configuration	99
Update Audit Configuration	100
Get Audit Records	10^
Delete Audit Records	103
Audit Types/Groups	104
LDAP Configuration	106
Get LDAP Configuration by ID	107
Create a New LDAP Configuration	109
Get All LDAP Configurations	112
Get Default LDAP	113
Delete Default LDAP Marking	115
Create or Update a Default LDAP Marking	116
Testing LDAP Configurations	118
Get LDAP root Details	120
Undate an Existing LDAP Configuration	12

Workers	123
Update a Specific Worker	123
Get All Workers	124
Worker Status	125
Get All Workers Groups	126
Assign Workers to a Workers Group	127
Remove Workers from a Workers Group	128
Delete a Worker	129
Jsers	130
Create New Internal User	130
Update Existing User	131
Delete an Internal User	132
Get Users	133
Get Session's User	134
LW SSO	135
Get LW SSO Configuration	135
Update LW SSO configuration	136
Authentication	137
Get Authentication Configurations	137
Update Authentication Configurations	138
Roles	139
Get Specified Role	139
Get All Roles	140
Create New Role	142
Update an Existing Role	143
Delete a Role	144
Get the Default Role	145
Update the Default Role	146
Get Entitlements Per Path and Roles	147
Update Path Entitlement Per Role	148
System Information and Settings	149
Create a System Configuration Item	149
Get All System Configuration Items	150
Get a System Configuration Item	151
Update System Configuration Item	152
Get Database Usage Statistics	153
Get System Log Level	154
Update System Log Level	155
Install License from file	156
Install License from key	157
Get General Setting by Key	158
Get HP 00 Version	159
Appendix	160
LDAP	160
General	160

## Introduction

This document describes HP Operations Orchestration public Application Programming Interfaces (API).

The public API is HTTP-based. All APIs are RESTful and use JavaScript Object Notation (JSON).

#### **REST API Versions**

HP 00 10.10 introduces a new version of the HP 00 REST API v1.0. The API's documented in this guide are updated for v1.0 unless indicated. Refer to the <u>API version 1.0</u> table to view the changes. HP 00 10.10 or later supports backward compatibility.

**Note**: HP 00 version 10.10 or later may introduce new optional fields to returned representations that are not considered as an API break.

Therefore, the client should be tolerant to new attributes when deserializing JSONs. For example, when performing a GET operation on /test, the following is returned:

```
"msg" : "hello world"
}
We may add a new attribute in th
should not break:
```

We may add a new attribute in the next version and then the GET on /test will return the following, in this case the client should not break:

```
{
"msg" : "hello world",
"msg2" : "It's a beautiful day!"
}
```

#### **Deprecated API's**

HP is committed to support deprecated APIs until the next major release.

### **Basic Concepts**

See the Concepts Guide for more information on the basic concepts of HP Operations Orchestration.

#### **RESTful APIs**

All REST APIs have a prefix of /oo/rest/v2/. For example, POST /oo/rest/v2/executions.

#### **Request Headers**

The content-type and accept headers are usually added for every request.

The content-type represents the MIME (RFC2045) type of the request body. The content-type is usually application/json unless otherwise stated in a specific API.

The accept header represents the requested format of the response from the Central server. The accept header is also usually application/json unless mentioned differently.

## **Integration Use Case**

This chapter describes a common usage of the HP 00 API and comes to demonstrate its capabilities. Keep in mind that use case described here is only one example on a common use case of HP 00 platform integration. HP 00 APIs allow much more than that.

#### **Use Case Description**

The most common use case when integrating with HP 00 is allowing various types of end users to invoke automation using organizational portal or a third party application. For example, to remediate an incident, doing routine tasks like reset password for a user or creating a DB schema in Dev environment, and so on.

The following implementation is a suggestion and can be adopted at any level you see fit.

#### **Use Case Implementation**

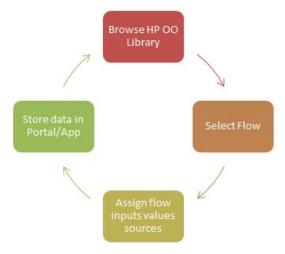
The integration includes two separate processes. These processes are described from the user perspective, but also describe the work to be done by the integration developer.

#### Portal/App Admin Process - Selecting Flows to Expose to Users

#### Process description

Before the user of the Organizational Portal/Application will be able invoke flows from it, the Admin needs to determine which flows he would like to expose to the user and for each one of them to determine from where the user is able to invoke and assign data sources for the flow inputs.

The Admin experience is:



#### **Process implementation**

This process, if used as described, requires UI development on the portal/application side in order to allow the Admin to browse the library and select a flow.

For example:

- Drop down selection box that lists all the flows in a specific folder in the library (means that the path will need to be decided in advance).
- A folders tree graphical window like the following:

Another option which is less usable for the Admin is only supplying the UI that allows the Admin to manually insert the flow UUID and input parameters value sources.

The following table describes how the implementation of the interactions with HP 00 Central server look like.

Step: Browse HP 00 Library

Admin Action: Browse the content library from the portal/application.

Integrator Actions (interaction with 00): Lists the folders and flows under a given path while the root of the path is the HP 00 Content Library, which is 'Library/'. In this example, if the organizational portal team decides to implement in the UI the full library tree display (as shown in the image above), the integrator code is required to be recursive. That is, a REST call will be implemented for every branch that the end user clicks.

Looking at the example in the image above, the first REST call was to list the top level libraries, then when the user clicked on 'Accelerator Packs' a REST call was submitted to list the levels below it, and so on.

See API: GET /flows/tree/level

Step: Select Flow

Admin Action: Select flows to invoke in order to make them available in the portal/application and also define where.

Integrator Actions (interaction with 00): Get the selected flow details like UUID, Inputs, Description, etc. The details that will be collected depend on what information was decided to display to the Admin in the UI. For invoking the information needed is UUID and inputs information.

See API: GET /flows/{uuid}

Step: Assign flow inputs values sources

**Admin Action**: Bind value sources to the flow inputs. The sources will most likely be dynamic objects from the application data (like internal variable, called SelectedItemHostname) and not static values.

Integrator Actions (interaction with 00): Provide the capability for this in the portal/application. Note: A validation will need to be implemented to make sure the Admin will provide value source to each of the flow inputs that are marked as Prompt User. Otherwise the flow will pause and will wait for inputs, for example, 00 Admin will need to login to Central and enter them.

See API: <a href="mailto:GET/flows/{uuid}/inputs">GET/flows/{uuid}/inputs</a>

**Step**: Store data in Portal/App

**Admin Action**: Store all the information in the Portal/Application.

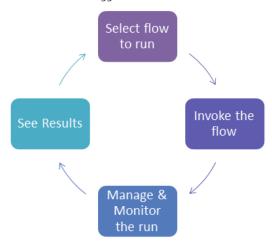
Integrator Actions (interaction with 00): Save the relevant data to the portal/application (in its DB/Forms/Files/etc.)

Note: The flow UUID, inputs and their value source must be kept on the Portal/Application side for the flow invocation.

#### End User process - Invoking and Monitoring Workflows

#### Process description

This process occurs in the organizational portal or the third party applications, on the area that is exposed to the end user. The best practice is to have one place that holds the functionality, like an internal service, so the other areas of the application that allow users to trigger flows calls it over and over.



## **Process implementation**

The following table describes how the implementation of the interactions with HP 00 Central server looks like.

The interaction is done through the HP 00 REST API.

See Flow Execution for more details.

Step: Select flow to run.

**End User Action**: From the portal/application, the end user will select the flow to invoke from a predefined list or just click on a button that the admin made available.

Integrator Actions (interaction with 00): Collect the information to be used later for invoking the flow. This includes UUID of the flow selected and input parameters designated values.

API to use: None

Step: Invoke the flow.

End User Action: The workflow will be invoked while the portal/application will feed it with the needed input values.

**Integrator Actions** (interaction with 00): Use the REST API to invoke the flow. Use the UUID and the flow input parameters names and values. It is also recommended to use the runName invocation parameters in order to allow better troubleshooting later on. A suggested format for the runName can be:

<InvokingAppName>:<InvokingUserName>:<TargetSystemName>:<ActionName>

API to use: Execute a Flow by UUID POST /executions

Step: Manage and Monitor the run.

**Integrator Actions** (interaction with 00): Uses the following options:

- 1. A code that includes a loop that continuously calls HP 00 to get the status summary.
- 2. For being able to display to the end user progress of the run in addition to the status, develop code that performs as stated above and in addition, for the progress, continuously requests the current running steps.

#### API to use:

- 1. Get a single execution's summary:
  - Use GET /executions/{executionsId}/summary.
  - You can also use <u>GET /executions/[executionId]/execution-log</u> to have the above with additional information on inputs and outputs.
- 2. Get status on set of executions:
  - To get a short run summary on a list of executions with filtering capabilities such as status, run name, flow UUID, use the Get Executions API: <a href="https://get/executions"><u>GET /Executions</u></a>. This can be used for example for Grid view.
- 3. Get Execution Steps (with Pagination and Filtering):
  - To see run's execution steps, use the <u>Get Execution Step</u> (with <u>Pagination and Filtering</u>) API:
    - GET /executions/{executionId}/steps.
    - This allows you to see all run's executed steps, get their inputs, outputs and more details.

This information allows you to track current running execution and also use this to debug your run.

**End User Action**: Control the run (Optional). Users can take the following actions on the run:

- 1. Pause the run.
- 2. Resume the run.
- 3. Cancel the run.

Integrator Actions (interaction with 00): Implementing some or all of this will provide more control to the end user, which can be very helpful to some end user types. But on the other hand need to have additional UI development on the portal/application side. When implementing Pause and Resume make sure to keep track on the run status after Resume action was activated.

#### API to use:

• Change the Status of an Execution

#### **Basic Authentication**

When user authentication is on, the client must provide their credentials when calling the REST APIs. Central supports preemptive basic authentication.

The client should add a header with the following key/value:

- Key: Authorization
- Value: Basic base64 (username:password)

For example, the authorization value for admin:1234 is:

Basic YWRtaW46MTIzNA==

On an unsuccessful authentication attempt, the service returns an HTTP 401 code.

#### **Permissions**

If the user does not have the assigned permission to activate an API the following status code appears:

 $403\,$  – Forbidden. The user attempting to execute this command does not have the needed permission.

Note: This applies to all the API's in the version.

#### CSRF Protection in HP 00 10.x

A CSRF (Cross-Site Request Forgery) attack is when a malicious web site, email, blog, instant message, or program causes a user's web browser to perform an unwanted action on a trusted site for which the user is currently authenticated. The impact of a successful cross-site request forgery attack is limited to the capabilities exposed by the vulnerable application.

In a fresh installation of HP 00, or when you upgrade from an earlier version, CSRF protection is enabled by default.

For more information about CSRF protection, see <a href="https://www.owasp.org/index.php/Cross-site">https://www.owasp.org/index.php/Cross-site</a> Request Forgery %28CSRF%29\_Prevention\_Cheat\_Sheet#Disclosure\_of\_Token\_in\_URL .

**Important**: If you are working with a REST client that retains the session, continue reading this section. If not, then this section is not relevant for you.

#### Adding the CSRF Token Header

When using REST APIs, in some situations, you will need to add the CSRF token header (just for POST/DELETE/PUT).

The **POST**, **PUT**, and **DELETE** requests are protected.

If you are working with a REST client that keeps the session you will need to provide the CSRF token after the first call. Following is an example for a Google Chrome REST console:

1. First POST works (for example, create system configuration):

```
"id": 196400001,
    "key": "moshe",
    "value": "ivgy"
5. }
```

2. After **second** POST:

<html><head>title>Tomcat - Error report</title>style><!-H1 (font-family:Tahoma, Arial, sans-serif; color:white; backgroundcolor:#525D76; font-size:22px;) H2 (font-family:Tahoma, Arial, sans-serif; color:white; background-color:#525D76; font-size:14px;) H3 (font-family:Tahoma, Arial, sans-serif; color:white; background-color:white; background-color:white; background-color:white; background-color:white; background-color:white; background-color:white; background-white; color:black; fontfamily:Tahoma, Arial, sans-serif; color:black; background-color:white; background:white; color:black; fontsize:12px;)A (color: black;)A.name (color: black;)HR (color: #525D76;)-->/style> </head>colody><hl>HTTP Status 403 Invalid CSRF Token 'null' was found on the request parameter '\_csrf' or header 'X-CSRF-TOKEN'.</hl>
//h1>HR size="1"
noshade="noshade">xpxb>type Status report xpxb>description <u>Access to the specified resource has been
forbidden.</u>
//ntml>

3. Now provide the CSRF token on the request. Get the **X-CSRF-TOKEN** from the server response. You can use a simple dummy **GET** to give you the token value in the response cookies:



4. Now you can **POST** with this token in the header:

## **Custom Headers**

```
        X-CSRF-TOKEN
        c6f5a7d9-72f4-451d-b47d-5d3d08dbc
```

Following are the results:

```
{
    "id": 196400001,
    "key": "moshe",
    "value": "ivgy"
5. }
```

#### Example of handling CSRF token in code

In Java, get the X-CSRF-TOKEN from the response **cookies**:

Example for org.apache.http.client

```
private void handleCsrfToken(BasicCookieStore cookieStore, HttpRequestBase request) {
    // handle CSRF token

    if (cookieStore != null) {
        String token = null;
        for (Cookie cookie : cookieStore.getCookies()) {
            if (cookie.getName().equals("X-CSRF-TOKEN-00")) {
                token = cookie.getValue();
                break;
            }
        }
        if (token != null) {
            request.setHeader("X-CSRF-TOKEN", token);
        }
    }
}
```

In Java, get the X-CSRF-TOKEN from the response headers:

```
Example for org.apache.http.client
private void handleCsrfToken(HttpRequestBase requestBase) throws Exception {
   HttpGet httpGet = new HttpGet(connectCommand.getUrl() + "/rest/latest/users/me");
   HttpRequestResult result = doSimpleRequest(httpGet); // dummy get
   Header[] headers = result.getResponse().getHeaders("X-CSRF-TOKEN");

if (headers != null && headers.length > 0) {
    requestBase.addHeader(headers[0].getName(), headers[0].getValue());
}
```

```
}
}
```

#### JavaScript example:

```
var header = xhr.getResponseHeader('X-CSRF-HEADER'); // get CSRF header name from response
var token = xhr.getResponseHeader('X-CSRF-TOKEN'); // get CSRF token value from response
xhr.setRequestHeader(header || 'X-CSRF-TOKEN', token || ''); // set CSRF header in the
request
```

If you need to temporarily disable CSRF protection in order to fix your API calls, perform the following. It is recommended that you enable the CSRF protection once the required changes have been implemented.

You can enable or disable CSRF protection by setting the csrf.protection.enabled system configuration item to true or false.

This can be done via REST API. For more information, see "Update System Configuration Item" in the HP 00 API Guide.

To set this system configuration item, you must have Manage System Settings permissions.

You can also enable or disable CSRF protection using the HP 00 Shell (00SH) tool. Use the following command:

```
oosh> set-sys-config -key csrf.protection.enabled -value true .....
```

Make sure to specify the options (--key, --value, --url, --user, --password) for this command.

For more information, see the HP 00 Shell (00SH) User Guide.

## **Backward Compatibility With HP 00 9.x APIs**

Some SOAP and REST APIs from HP 00 9.x are supported by HP 00 10.x, and some are not.

Some of the APIs from HP 00 9.x have equivalent REST APIs for HP 00 10.x. We recommend using the REST APIs for HP 00 10.x.

- The base path for using HP 00 10.x REST API is: http(s)://<00 Central Server Name / IP>:<PORT>/oo/rest/.
- The URL for using HP 00 9.x SOAP API while working with 00 10.x Central is the same as in HP 00 9.x: https:// <00 Central Server Name / IP>:<PORT>/PAS/services/WSCentralService.
- The URL for using HP 00 9.x REST API while working with 00 10.x Central is the same as in HP 00 9.x. https:// <00 Central Server Name / IP>:<PORT>/PAS/services/rest.

#### **SOAP**

In the following table you can find information on what is supported, what is not, and the HP 00 10.x API that we recommend to use. For details on the HP 00 10.x REST requests, see the section below.

Functionality	9.x Request	10.x Support for 9.x Request	10.x Equivalent REST Request
Configurations	getLWSSOConfig	Not Supported	GET /authns /lwsso-config
	updateLWSSOConfig	Not Supported	PUT /authns /lwsso-config
Clusters	getClusterNodes	Not Supported	N/A
Flows	getFlowDetails	Supported	GET /flows/{uuid}
	getFlowGraph	Partially supported. The request will succeed, but a static image is returned saying that this feature is not supported.	N/A
	getFlowInputDescriptions	Not Supported	GET /flows/{uuid}/inputs
Groups and User Management	createGroup	Not Supported	POST /roles
Note: In HP 00 10.x, user groups are called user	updateGroup	Not Supported	PUT /roles/{roleName}
roles.	deleteGroup	Not Supported	DELETE /roles/{roleName}
	getUserGroups	Not Supported	GET /roles
	createUser	Not Supported	POST /users
	updateUser	Not Supported	PUT /users/{username}
	deleteUser	Not Supported	DELETE /users/{userIds}
Repositories	getPermissions	Not Supported	In order to control content permissions, use:
<b>Note</b> : In HP 00 10.x, the concept of repository was replaced with new	setPermissions	Not Supported	GET /roles/{rolesNames}/entitlements/{path} or
concepts. See the HP 00 Concepts Guide.	getAttributes	Not Supported	PUT /roles/{roleName}/entitlements/{path}.
	renameRepoEntity	Not Supported	In order to control content configuration items review the /config-items/ API section.
	deleteRepoEntity	Not Supported	Note you cannot change the content items themselves from the API in 00 10.x.
	moveFlow	Not Supported	
	updateDescription	Not Supported	
	createFolder	Not Supported	
	moveFolder	Not Supported	
	list	Supported	Get Flows Library GET /flows/tree/level
	search	Supported	N/A

Functionality	9.x Request	10.x Support for 9.x Request	10.x Equivalent REST Request
Runs	getFlowsRunHistory	Not Supported	N/A
	getFlowRunHistory	Supported	GET /executions
	pauserun	Supported	PUT /executions/{executionId}/status
	resumerun	Supported	PUT /executions/(executionId)/status
	cancelrun	Supported	PUT /executions/{executionId}/status
	runFlow	Supported	POST /executions
	runFlowEx	Supported	POST /executions
	getRunStatus	Supported	GET /executions/{executionIds}/summary
	getRunStatusEx	Supported	GET /executions/{executionIds}/summary
	getStatusForRuns	Not Supported	N/A
Scheduler	isScheduledFlowPaused	Not Supported	GET /schedules/ GET /schedules/[id]
	isSchedulerPaused	Not Supported	GET /schedules/ GET /schedules/[id]
	isSchedulerEnabled	Not Supported	GET /schedules/ GET /schedules/{id}
	getSchedulesForFlowCategory	Not Supported	N/A
	pauseScheduledFlow	Not Supported	PUT /schedules/{ids}/enabled
	pauseSchedule	Not Supported	PUT /schedules/{ids}/enabled
	resumeSchedule	Not Supported	PUT /schedules/{ids}/enabled
	scheduleFlow	Not Supported	POST /schedules
	getSchedule	Not Supported	GET /schedules/{id}
	deleteSchedule	Not Supported	DELETE /schedules/{ids}
	getScheduledFlows	Not Supported	GET /schedules/
	getSchedulesOfFlow	Not Supported	GET /schedules/
	resumeScheduledFlow	Not Supported	PUT /schedules/[ids]/enabled
	deleteScheduledFlow	Not Supported	GET /schedules/ DELETE /schedules/{ids}
Selection Lists	getSelectionList	Not Supported	N/A
	createSelectionList	Not Supported	N/A
Repositories	/list/{path}	Supported	N/A
Runs	/run/{flow path/uuid}	Supported	POST /executions

#### **REST**

Functionality	9.x Request	10.x Support for 9.x Request	10.x Equivalent REST Request
Repositories	/list/{path}	Supported	Get Flows Library GET /flows/tree/level
Runs	/run/{flow path/uuid}	Supported	POST /executions

#### **External Links**

• Report:

https://localhost:8451/PAS/app?service=RCLinkService/ReportLinkDispatch&sp=SINDIVIDUAL\_R EPAIR\_LEVEL&sp=S\${flowUUID}&sp=10&sp=1\${historyId}&sp=1\${runId}

 $\label{localhost:8451/PAS/app?service=RCLinkService/FlowLinkDispatch&sp=SRESUME\&sp=1${runId}$ 

• Guided Run:

https://localhost:8451/PAS/app?service=RCLinkService/FlowLinkDispatch&sp=SNEWRUN&sp=S\${flowUUID}&sp=10&sp=S\${flowName}\_\${runID}

• Run All:

 $\label{lem:https://localhost:8451/PAS/app?service=RCLinkService/FlowLinkDispatch&sp=SNEWRUNALL&sp=S $ {flowUUID}&sp=10&sp=S$ {flowName}_$ {runID}$ 

\${flowName}\_\${runID} - can be empty.

• Instant Run:

https://localhost:8451/PAS/app?service=RCLinkService/InstantRun&sp=S\${flowUUID}&sp=10&sp
=S\${flowName}\_\${runID}

flowName - can be empty.

## Changes in HP 00 version 10.51

## Added

API	Description
GET /flows/{UUID}/settings	Retrieve timeout and log level for a specific flow
PUT /flows/{UUID}/settings	Update timeout and log level for a specific flow
GET /general-settings/{key}	Get general setting by key

## **Deprecated**

API	Changes
GET /flows/{UUID}/loglevel	Replaced by Get Flow Settings
PUT /flows/{UUID}/loglevel	Replaced by Update Flow Settings

## Changed

API	Changes
DELETE /executions	Added the ability to purge runs by flow UUID

## **REST APIs**

This section includes the RESTful APIs used in HP Operations Orchestration.

## **Flow Execution**

These APIs enable you to execute flows.

## **Get Executions Summary (with pagination and filtering)**

Request: GET /executions

**Description**: Returns a paginated list of executions summary, with filtering. The returned objects include the execution summary, detailed objects with data about the execution.

#### Request parameters:

Attribute	Туре	Description	Required
pageNum	Integer	The number of the returned page. Default value: 1	No
pageSize	Integer	The size of the returned page. Default value: 200	No
flowPath	String	Return runs that their flow path contains this string.	No
status	Array of Predefined Values	Return runs with the following statues.  Possible values:  RUNNING, COMPLETED, COMPLETED_ RESOLVED, COMPLETED_DIAGNOSED, COMPLETED_ERROR, COMPLETED_ERROR, COMPLETED_NO_ACTION_TAKEN, COMPLETED_CUSTOM, SYSTEM_FAILURE, PAUSED, PAUSED_USER_PAUSED, PAUSED_INPUT_REQUIRED, PAUSED_ INPUT_REQUIRED_MANUAL_OP, PAUSED_DISPLAY, PAUSED_GATED_ TRANSITION, PAUSED_HAND_OFF, PAUSED_INTERRUPT, PAUSED_NO_ WORKERS_IN_GROUP, PAUSED_ BRANCH_PAUSED, CANCELED	No
owner	String	Return runs when the owner name contains this string.	No
runName	String	Return runs with a run name that contains this string.	No
runId	String	Return runs when the run id contains this string.	No
flowUuid	String	Return runs where the flow UUID contains this string.	No
startedAfter	Long	Returns runs where the start time is after this time.	No
startedBefore	Long	Returns runs where the start time is before this time.	No

#### Examples:

GET /executions?pageNum=1&pageSize=100&flowUuid=4c&flowPath=Library/cp-filters&status=COMPLETED\_RESOLVED&owner=anonymous&runName=getAllFilter&runId=30

GET /executions?pageNum=4&pageSize=15&status=PAUSED\_INPUT\_REQUIRED,PAUSED\_HAND\_OFF

#### Response status codes:

Code	Meaning	Returned When
200	ОК	Returns empty list if nothing found or not viewable.
400	Bad Request	Illegal arguments. One of the arguments is not valid.

#### Response entity body:

An array which contains all of the executions summary which match the requested filters. Each element in the array represents an execution.

The returned array is ordered by descending starting times. Therefore, the execution that has the latest starting time will be first, and would be empty if no execution exists for the given filters.

Attribute	Туре	Description	Comments
executionId	String	The run ID.	
branchId	String	The branch id (if it exists).	
startTime	Date	The run start time.	
endTime	Date	The run end time ( if ended)	
status	Predefined Value	The status of the execution. Possible values: RUNNING, COMPLETED, SYSTEM_ FAILURE, PAUSED, CANCELED  See Flow Execution Status	
resultStatusType	String	The run result (if ended).	
resultStatusName	String	The run result (if ended).	Is null if status is not "COMPLETED"
pauseReason	Predefined Value	The reason for the pause. Possible values: USER_PAUSED, INPUT_ REQUIRED, INPUT_REQUIRED_ MANUAL_OP, DISPLAY, GATED_ TRANSITION, HAND_OFF, INTERRUPT, NO_WORKERS_IN_ GROUP, BRANCH_PAUSED	Is null if status is not "PAUSED"
owner	String	The run owner.	
triggeredBy	String	The domain\user that triggered the execution. If the domain is an LDAP domain that was deleted from 00, the domain will be shown as N/A.	
flowUuid	String	The uuid of the flow which was executed.	
flowPath	String	The path of the flow which was executed.	
executionName	String	The name of the execution.	
roi	Double	The value of the ROI of the execution.	
ownerDomain	String	The name of the domain on which the run owner belongs to. If the domain is an LDAP	

	domain that was deleted from 00, the ownerDomain will be N/A.	
triggeringSource	 The source of which the run was triggered (scheduler, studio, and do on).	

#### Example:

1

```
"executionId": "100749",
   "branchId":null,
   "startTime":1371106274153,
   "endTime":1371106277160,
   "status":"COMPLETED",
   "resultStatusType": "RESOLVED",
   "resultStatusName": "success",
   "pauseReason":null,
   "owner": "anonymousUser",
   "ownerDomain:null"
   "triggeredBy": "anonymousUser",
   "flowUuid":"06fe8531-868b-4e79-aa7a-13a5e30a66ec",
   "flowPath": "Library/Utility Operations/Samples/Generate/Number.xml",
   "executionName": "Generate Random Number",
   "triggeringSource":"central"
   "roi":null
},
   "executionId": "100267",
   "branchId":null,
   "startTime":1371104522563,
   "endTime":1371104576253,
   "status": "COMPLETED",
   "resultStatusType": "ERROR",
   "resultStatusName": "failure"
   , "pauseReason":null,
   "owner": "anonymousUser",
   "ownerDomain:null"
   "triggeredBy": "anonymousUser
   "flowUuid": "1901edde-3cac-4da6-915c-fd254e23169c",
   "flowPath": "Library/Multihost Connectivity Diagnostic.xml",
   "executionName": "Multihost Connectivity Diagnostic",
   "triggeringSource": "central"
   "roi":null
}
```

### **Get Execution Summary**

Request: GET /executions/{executionIds}/summary

**Description**: Retrieves the details of a specific execution.

Example:

GET /executions/3332190961082830376,679861347442169334/summary

#### Request path variables:

Attribute	Description
executionIds	The ids of the executions

#### Response status codes:

Code	Meaning	Returned When
200	Successful (OK)	The requested execution log was.
403	Forbidden	
404	Not Found	The requested execution log was not found.

#### Response entity body:

• on success: Returns a JSON object with the following format:

```
[{
        "executionId": "3332190961082830376",
        "branchId":null,
        "startTime":1371475041169,
        "endTime":null,
        "status": "PAUSED",
        "resultStatusType": "RESOLVED",
        "resultStatusName": "HAHA",
        "pauseReason": "USER PAUSED",
        "owner": "anonymous",
        "ownerDomain:null",
        "triggeredBy": "anonymous",
        "flowUuid": "a8e8fc10-b584-4d39-921f-987b29c9dd19", "flowPath": null,
        "executionName": "mock flow",
        "triggeringSource:central" "roi":null
},
{
        "executionId": "679861347442169334",
        "branchId":null,
        "startTime":1371475041169,
        "endTime":null,
        "status": "PAUSED",
        "resultStatusType": "RESOLVED",
        "resultStatusName": "HAHA",
        "pauseReason": "USER_PAUSED",
        "owner": "anonymous",
        "ownerDomain:null",
        "triggeredBy": "anonymous",
        "flowUuid": "a8e8fc10-b584-4d39-921f-987b29c9dd19",
        "flowPath":null,
        "executionName": "mock flow",
        "triggeringSource:central"
        "roi":null
}
```

See returned items in the **Get Execution** API for more information.

## **Get Execution Step Count**

Request: GET /executions/{executionId}/steps/count

**Description**: Returns the total number of executed steps for the given execution, including finished steps and currently executing (or paused) steps. If a step has been executed more than once (e.g., in a loop), this will be reflected in the result. The count includes virtual steps such as lanes.

This command is useful when retrieving steps with pagination. It allows one to compute the total number of pages, or the page number in which a given step could be found.

#### Request path variables:

Attribute	Description
executionId	Execution ID whose steps to count.

#### **Request parameters:**

Attribute	Туре	Description	Required	Default
upToPath	String	If provided, the result will only count steps positioned before this path (exclusive).	No	N/A
		The given value is a step path in the execution tree: The paths of the steps at the top level of the flow are 0.0 for the 1st step, 0.1 for the 2nd and so on.		
		If the 2nd step (0.1) is a subflow, then the paths of the steps in that subflow are 0.1.0, 0.1.1 and so on.		

#### Example:

GET /executions/100300001/steps/count?upToPath=0.7.0.13

#### Response status codes:

Code	Meaning	Returned When	
200	Successful (OK)	Successful. If there are no results, the result will be empty, but this is still OK.	
400	Bad Request	f any of the arguments are invalid.	
404	Not Found	If the execution cannot be viewed or does not exist.	

## **Get Execution Steps (with Pagination and Filtering)**

Request: GET /executions/{executionId}/steps

**Description**: Returns a paginated list of executed steps, with optional filtering. If a step has been executed more than once, for example, loop, this will be reflected in the result. The result includes virtual steps such as lanes.

The returned objects are step logs – detailed objects with all available data about the steps. Step logs are created as soon as the step begins to execute, and are updated with more data when the step finishes.

#### Request path variables:

Attribute	Description
executionId	Execution ID whose steps to retrieve.

#### Request parameters - pagination (optional):

Attribute	Туре	Description		Required
pageNum	Long	The wanted page number (1 or greater).	1	No
pageSize	Long	The size of each page – can be 1 to 10000.	50	No
order	Predefined Value	The order of the returned steps – asc for ascending or desc for descending. The order is by step path.		No

#### Request parameters – filtering criteria:

General notes about filtering:

- All filtering parameters are optional
- Only steps that satisfy all of the given criteria will be returned
- Filtering is performed before the pagination. In other words, when filtering, the pagination will give you pages of search results.
- Filtering by text is case insensitive
- Range conditions (such as roiFrom and roiUpTo) are exclusive see the example below for details.

Attribute	Туре	Description
path	String	Get the step with this exact path. See Get Execution Step Count.
pathFrom	String	Get steps whose paths are greater than this path. Greater refers to a collapsible tree representation of the execution, the greater path would show up lower in the tree. For example, 0.10.0 is greater than both 0.10 (its parent) and 0.9.99999.
pathUpTo	String	Get steps whose path is less than this path (also see pathFrom).
nameContains	String	Get steps whose names contain this substring.
types	Predefined Value	Get steps of the given types (comma-separated list, no spaces).  The types are: operation, subflow, return_step, other. other represents special steps like Multi Instance, as well as lanes.
startTime	Long	Get steps that started at this exact timestamp. Timestamps are "Unix time" numbers with millisecond resolution (the number of milliseconds elapsed since 00:00:00 1 January 1970 UTC).
startTimeFrom	Long	Get steps that started after this timestamp.

Attribute	Туре	Description	
startTimeUpTo	Long	Get steps that started before this timestamp.	
endTime	Long	Get steps that ended at this exact timestamp.	
endTimeFrom	Long	Get steps that ended after this timestamp.	
endTimeUpTo	Long	Get steps that ended before this timestamp.	
durationSec	Long	Gets steps with this exact execution time (seconds).	
durationSecFrom	Long	Get steps that took longer to execute than this value (seconds).	
durationSecUpTo	Long	Get steps that took less time to execute than this value (seconds).	
inputsContain	String	Get steps where any of the inputs contain this sub-string, in either the input name or its value. It is also possible to make a search in the form name=value.	
		<b>Note</b> : Values over 4,000 bytes cannot be searched.	
rawResultsContain	String	Get steps where any of the raw results contain this sub- string, in either the result name or its value. It is also possible to make a search in the form name=value.	
		Note: Values over 4,000 bytes cannot be searched.	
primaryResultContains	String	Get steps where the primary result contains this sub-string.  Note: Values over 4,000 bytes cannot be searched.	
stepResultsContain	String	Get steps where any of the step-defined results contain this sub-string, in either the result name or its value. It is also possible to make a search in the form name=value.  Note: Values over 4,000 bytes cannot be searched.	
responseTypes	Predefined Value	Get steps having one of the given response types (comma-separated list, no spaces).  The types are: resolved, error, diagnosed, no_action_taken, exception.  exception means the step's execution could not be completed.	
transitionContains	String	Get steps whose outgoing transition messages contain this sub-string. The transition message is either the transition's description, or the transition's name if no description has been defined.  Note: Transition descriptions over 4,000 bytes (for all locales combined) cannot be searched.	
roi	Double	Get steps whose outgoing transitions have this exact ROI value.	
roiFrom	Double	Get steps whose outgoing transitions have ROI values greater than this.	
roiUpTo	Double	Get steps whose outgoing transitions have ROI values less than this.	
currentFlowContains	String	Get steps that belong to flows whose names contain this sub-string.	
currentFlowIdContains	String	Get steps that belong to the flow with the given ID (or a sub-string in it).	
stepIdContains	String	Get steps with the given static step ID (or a sub-string in it). This ID is hard-coded in the parent flow definition. <b>Note</b> that the same step ID may appear in multiple steps of the execution, for example, when the flow employs a loop. To get a specific step in the execution tree, use the <b>path</b> parameter.	
invokedIdsContain	String	Get steps that invoke (execute) the operation or subflow with the given ID (or a sub-string in it).  Note: for steps that run soft copies of operations, the invoked IDs include both the soft copy and its parent operation.	

Attribute	Туре	Description
userContains	String	Get steps that executed while the given Central user name (or a sub-string in it) was the execution owner.
workerIdContains	String	Get operation-type steps that were executed by the given worker UUID (or a sub-string in it).
workerGroupContains	String	Get operation-type steps that were executed by a worker in the given worker group name (or a sub-string in it).

#### Example:

GET /executions/100300001/steps?pageNum=3&pageSize=20&order=desc

&pathFrom=0.7.2&pathUpTo=0.9&path=0.9

&nameContains=ping

&types=operation,subflow

&startTime=1391359774000&startTimeFrom=1391359774000&startTimeUpTo=13913597800

&durationSecFrom=300&durationSecUpTo=400&durationSec=400

&inputsContain=localhost

&resultsContain=ping+completed

&responseTypes=resolved,diagnosed

&transitionContains=success

&roi=7.5&roiFrom=7.5&roiUpTo=30

&currentFlowContains=My+Subflow

&userContains=jon

&workerIdContains=5c2002da

This will search execution 100300001 for steps satisfying all of the criteria, and return the 3rd page out of the result set (with 20 steps per result page). The steps will be searched in descending path order, starting with the step that has the greatest path (normally the main flow's return step).

The combination of these three conditions: roi=7.5&roiFrom=7.5&roiUpTo=30, will search for: 7.5 ≤roi < 30.

Following are the possible search ranges:

Use paramaters	To search for
roi=7.5	roi = 7.5
roiFrom=7.5	roi > 7.5
roi=7.5&roiFrom=7.5	roi ≥ 7.5
roiFrom=7.5&roiUpTo=30	7.5 < roi < 30
roi=7.5&roiFrom=7.5&roiUpTo=30	7.5 ≤ roi < 30
roiUpTo=7.5&roiFrom=30	roi < 7.5 or roi > 30
roiUpTo=7.5&roiFrom=7.5	roi ≠ 7.5

#### **Response Attributes:**

#### StepInfo object:

This object is one of the attributes of a step. It represents a summary of the main step details.

Attribute	Туре	Description	Comments
stepId	String	Step UUID	
stepName	String	Step name	
path	String	Step path within the execution tree.	See <u>Get Execution</u> <u>Step Count</u> for a description of step paths
responseType	Predefined Value	Same as in the StepTransitionLog object.	
startTime	Long	Step execution start time.	
endTime	Long	Step execution end time.	
paused	Boolean	true if this step's execution is currently paused, false otherwise.	
orderNumber	String	Sortable hexadecimal representation of path.	
invokedIds	Array of strings	The UUID of the operation or subflow invoked by this step (if any).	If the step invoked a soft copy of an operation, both the copy and the parent operation are included.
flowName	String	Name of the flow containing this step.	
flowId	String	UUID of the flow containing this step.	
type	Predefined Value	Step type. The list of possible types depends on the OO version. The current types are: OPERATION, SUBFLOW, RETURN_STEP, PARALLEL, MULTI_INSTANCE, NON_BLOCKING, BRANCH.	BRANCH is a virtual step, representing an execution branch such as a lane.
updateTime	Long	Time of the last update to this step's information	
transitionMessage	String	Same as transitionDescription, or same as transitionName if no description was set (both are in the StepTransitionLog object).	

#### StepTransitionLog object:

This object is one of the attributes of a step. It represents all information about the step's response and outgoing transition.

Attribute	Туре	Description	Comments
transitionName	String	Outgoing transition name.	
transitionDescription	String	Outgoing transition description (if one was set in Studio).	
responseName	String	Response name (given by the step's inner operation/flow).	
responseType	Predefined Value	Response type, can be one of: RESOLVED, ERROR, DIAGNOSED, NO_ACTION_ TAKEN, EXCEPTION.	<b>EXCEPTION</b> means the step's execution could not be completed.
transitionValue	Double	Outgoing transition's ROI value.	

#### Full step object:

Attribute	Туре	Description	Comments
stepInfo	Object	Represents a summary of the main step details. See StepInfo object.	
stepTransitionLog	Object	Represents all information about this step's response and outgoing transition. See StepTransitionLog object.	Only relevant to steps that have outgoing transitions.
description	String	Unused.	
stepPrimaryResult	String	Primary result of the step's inner operation/flow.	
operationGroup	String	Name of the worker group which the worker executing this step belongs to.	Only relevant to operation steps.
errorList	List of strings	If unexpected errors have occurred during the step's execution, they will be listed here.	
stepInputs	List of StepInput objects	The step's bound inputs. Each StepInputobject has three fields: name (String), value (String) and termName (currently unused).	
stepResult	Map (String to String)	A name-to-value map of the step results (the results defined in the step properties).	
rawResult	Map (String to String)	A name-to-value map of the step's raw results (provided by the inner operation/flow).	
extraData	Map (String to String)	A name-to-value map of extra data (for example, subflow steps have a FLOW_ UUID entry).	
executionId	String	ID of the execution this step is a part of.	
status	Predefined Value	Step execution status, can be one of: RUNNING, COMPLETED, ERROR, PAUSED, CANCELED	
workerId	String	UUID of the worker which executed this step.	Only relevant to operation steps.
user	String	User name of the 00 user account which owned the execution at the time this step was executed.	

#### Response status codes:

Code	Meaning	Returned When
200	Successful (OK)	Successful. If there are no results, the result will be empty, but this is still OK.
400	Bad Request	If any of the arguments are invalid
404	Not Found	The requested execution was not found or is not viewable.

#### Response entity body:

• on success: Returns a JSON array of steps (will be empty if there are no results). Each step is an object with the following format:

```
{
"stepInfo":{
     - '"."93
"stepId": "93969d82-e4e7-48de-8b6f-bd3c7c9dec02", "stepName": "Chop",
"path":"0.0", "responseType":"RESOLVED", "startTime":1396539495159,
"endTime":1396539495162, "paused":false, "orderNumber":"00000000000", "flowName":"My Flow",
"flowId": "7407b97b-fd42-47d2-a670-498278882b81", "type": "OPERATION",
"updatedTime":1396539495252,
"transitionMessage": "success"
}, "stepTransitionLog":{
"transitionName":"success", "transitionDescription":null, "responseName":"success",
"responseType":"RESOLVED",
"transitionValue":"100.0"
}, "description":null, "stepPrimaryResult":"bee", "operationGroup":"RAS_Operator_Path",
"errorList":[
], "stepInputs":[
"name":"foo", "termName":null, "value":"bar"
},
{
"name": "Field 1", "termName": null, "value": "beer"
}
],
"stepResult":{ "step_result1":"example", "step_result2":"another example"
}, "rawResult":{
"response": "success", "FailureMessage": null, "Result": "bee", "TimedOut": "false",
"returnResult": "bee",
"Field 1":"beer"
}, "extraData":{
}, "executionId":"100337054", "status":"COMPLETED",
"workerId": "f61428ff-e55a-4942-8351-f5b6b0b99b14", "user": "anonymousUser"
}
         },
         "executionId": "10033705
         4",
         "status": "COMPLETED",
         "workerId":"f61428ff-e55a-4942-8351-
         f5b6b0b99b14", "user": "anonymousUser"
}
```

## **Get a Single Execution Step**

Request: GET /executions/{executionId}/steps/{stepPath}

**Description**: Returns data about a single step of an execution. For more details, see <u>Get Execution Steps (with Filtering and Pagination)</u>.

#### Request path variables:

Attribute	Description
executionId	Execution ID whose step to retrieve.
stepPath	The step's path in the execution tree. Step paths work as follows: The paths of the steps at the top level of the execution are 0.0 for the 1st step, 0.1 for the 2nd and so on. If the 2nd step (0.1) is a subflow, then the paths of the steps in that subflow will be 0.1.0, 0.1.1 and so on.  Note: Virtual steps such as lanes also have a path.

#### Example:

GET /executions/100300001/steps/0.7.0.13

#### Response status codes:

Code	Meaning	Returned When
200	Successful (OK)	Successful.
400	Bad Request	Any of the arguments are invalid.
404	Not Found	The requested step wasn't found in the given execution, or the execution is not viewable

## **Get Execution Steps as a CSV File**

Request: GET /executions/{executionId}/steps?mediaType=csv

**Description**: Returns all executed steps for the given execution, as a CSV file.

#### Request path variables:

Attribute	Description
executionId	Execution ID whose steps to retrieve.

#### **Request parameters:**

The mediaType parameter must be set to csv. Otherwise, the request will be treated as <u>Get Execution Steps (with Filtering and Pagination)</u>. There are no other parameters.

#### Example:

GET /executions/100300001/steps?mediaType=csv

Code	Meaning	Returned When
200	Successful (OK)	Successful. If there are no results, the result will be empty, but this is still OK.
404	Not Found	If the execution cannot be viewed or does not exist.
400	Bad Request	If any of the arguments are invalid.

#### **Execution Pauses**

Request: GET /executions/{executionId}/pauses

**Description**: Retrieves current pauses for the given execution id.

#### Request path variables:

Attribute	Description
executionId	The ID of the execution which the client wishes to retrieve its pauses.

#### Example:

GET /executions/100001/pauses

#### Response status codes:

Code	Meaning	Returned When
200	OK	All requested pauses were returned.
404	Not Found	The provided execution ID doesn't exist.

#### Response entity body:

An array which contains all the current pauses of the requested execution. Each element in the array represents a pause of a lane in the execution tree.

The returned array is not ordered and is empty if no pauses exist for the given execution id. There are five possible reasons for pauses, which can be differentiated by inspecting the pauseReason attribute.

**Note:** There are different return attributes between the different types:

#### **Reason 1: Input Required**

Attribute	Туре	Description	Comments
pauseReason	Predefined Value	The value INPUT_REQUIRED	
pauseId	Long	An ID for the returned pause.	
executionId	String	The execution ID	
branchId	String	The ID of the branch were the pause has occurred.	null ID represents the main branch.
stepId	String	The UUID of the step in which the pause has occurred.	
stepName	String	The name of the step in the flow.	
requiredInputs	FlowInput	See <u>Get Flow Inputs</u>	

#### Example:

```
[
   {
      "pauseId":101100014,
      "executionId": "10010035
      5", "branchId":null,
      "stepId":"fa351d72-d381-4159-b81b-
      5fff493f7e41", "stepName": "Parallel Split",
      "pauseReason":"INPUT_REQUIRED",
      "requiredInputs":[
         {
             "uuid":null,
             "name":"parallelInput",
             "valueDelimiter":null,
             "description":"Just
             checking",
             "encrypted":false,
             "multiValue":false,
             "mandatory":false,
             "sources":null,
             "type":"String",
             "validationId":null,
             "defaultValue":null
         }
      ]
   }
]
```

#### Reason 2: Display

Attribute	Туре	Description	Comments
pauseReason	Predefined Value	The value DISPLAY	
pauseId	Long	An ID for the returned pause.	
executionId	String	The execution ID.	
branchId	String	The ID of the branch were the pause has occurred.	A null ID represents the main branch.
stepId	String	The UUID of the step in which the pause has occurred.	
stepName	String	The name of the step in the flow.	
title	String	The author's specified localized title for the prompt message that should be presented to the user.	
text	String	The author's specified localized message that should be presented to the user	
height	String	For future use.	Ignore this field.
width	String	For future use.	Ignore this field.

#### Example:

#### **Reason 3: Gated Transition**

Attribute	Туре	Description	Comments
pauseReason	Predefined Value	The value GATED_TRANSITION	
pauseId	Long	An ID for the returned pause.	
executionId	String	The execution ID.	
branchId	String	The ID of the branch were the pause has occurred.	A null ID represents the main branch.
stepId	String	The UUID of the step in which the pause has occurred.	
stepName	String	The name of the step in the flow.	
roleName	String	The role which the user is missing in order to pass the gated transition.	
userName	String	The user which is trying to pass through the gated transition.	

#### Example:

#### Reason 4: Hand Off

Attribute	Туре	Description	Comments
pauseReason	Predefined Value	The value HAND_OFF	
pauseId	Long	An ID for the returned pause.	
executionId	String	The execution ID.	
branchId	String	The ID of the branch were the pause has occurred.	A null ID represents the main branch.
stepId	String	The UUID of the step in which the pause has occurred.	
stepName	String	The name of the step in the flow.	

#### Example:

#### Reason 5: No Workers In Group

Attribute	Туре	Description	Comments
pauseReason	Predefined Value	The value NO_WORKERS_IN_GROUP	
pauseId	Long	An ID for the returned pause.	
executionId	String	The execution ID	
branchId	String	The ID of the branch were the pause has occurred.	A null ID represents the main branch.
stepId	String	The UUID of the step in which the pause has occurred.	Would be null, please ignore
stepName	String	The name of the step in the flow.	Would be null, please ignore
groupName	String	The unavailable group.	

#### Example:

## **Get Execution Log**

Request: GET /executions/{executionId}/execution-log

**Description**: This API retrieves the extended summary of a specific execution. It is an extension of the Execution Summary API and holds additional information, such as the inputs and outputs of that execution.

#### Request path variables:

Attribute	Description
executionId	The id of the execution

#### Response status codes:

Code	Meaning	Returned When
200	Successful (OK)	The requested execution log was.
403	Forbidden	
404	Not Found	The requested execution log was not found or not viewable.

#### Response entity body:

• on success: Returns a JSON object with the following format:

```
"executionSummary":{
     "executionId": "348246628680024354",
     "branchId":null,
     "startTime":1371366300297, "endTime":null,
     "status":"PAUSED",
     "resultStatusType": "RESOLVED",
     "resultStatusName": "HAHA",
     "pauseReason": "USER_PAUSED",
     "owner": "anonymous",
     "ownerDomain:null",
     "triggeredBy": "anonymous",
     "flowUuid": "a8e8fc10-b584-4d39-921f-987b29c9dd19",
     "flowPath":null,
     "executionName": "mock flow",
     "triggeringSource:central"
     "roi":null
"executionLogLevel": "STANDARD",
```

```
"flowVars":[
      {
          "name":"flowVar0",
          "termName": "flowVar0TermName
          ", "value": "flowVar0Value"
      },
      {
          "name":"flowVar1",
          "termName": "flowVar1TermName
          ", "value": "flowVar1Value"
      },
      {
          "name":"flowVar2",
          "termName": "flowVar2TermName
          ", "value": "flowVar2Value"
      },
      {
          "name":"flowVar3",
          "termName": "flowVar3TermName
          ", "value": "flowVar3Value"
      },
      {
          "name":"flowVar4",
          "termName":"flowVar4TermName
          ", "value": "flowVar4Value"
      }
   ],
   "flowOutput":{
      "flowOutput4":"flowOutput4Value
      "flowOutput3": "flowOutput3Value
      "flowOutput0": "flowOutput0Value
      "flowOutput2":"flowOutput2Value
      "flowOutput1": "flowOutput1Value
   }
}
```

#### **Response Attributes:**

Attribute	Туре	Description
executionSummary	Predefined Value	An array which contains all of the executions summary which match the requested filters.
flowVars	List of FlowInput objects	The flow's bound inputs. Each FlowInput object has three fields: name (String), value (String) and termName (domain term that the input is recorded under).
flowOutput	Map (String to String)	A name-to-value map of the flows outputs.

## **Change the Status of an Execution**

Request: PUT /executions/{executionIds}/status

**Description**: Update existing executions statuses. Each request has a single action and data but can be applied to multiple executions.

#### Note:

Changing the run status is allowed when both of these conditions are true:

- The user has the **Run** permission (entitlement) for the executed flow.
- The run is currently assigned to the user, or alternatively, the user has the Manage Others' Runs permission.

#### Request path variables:

Attribute	Description	Туре
executionIds	The IDs of the executions which the user wants to update the statuses. Separated by a comma.	String

#### Request entity body:

The execution status can be changed to one of the following states: CANCEL, PAUSE, REASSIGN, or RESUME. The desired status should be set in the action attribute.

#### **Examples:**

#### To cancel executions:

Attribute	Туре	Description	Required	Default
action	Predefined Value	The value CANCEL	Yes	N/A

```
{
"action":"CANCEL"
}
```

#### To pause executions:

Attribute	Туре	Description	Required	Default
action	Predefined Value	The value PAUSE	Yes	N/A

```
{
"action":"PAUSE"
}
```

#### For reassigning executions to another user:

Attribute	Туре	Description	Required	Default
action	Predefined Value	The value REASSIGN	Yes	N/A
data	Key value	Contains the key userName and the reassigned user as value.	Yes	

```
{
"action":"REASSIGN",
"data":{
"userName":"John"
     }
}
38
```

## For resuming executions:

Attribute	Туре	Description	Required	Default
action	Predefined Value	The value RESUME	Yes	N/A
data	Key value	<ul> <li>Should contain two key-value pairs:</li> <li>branchId key for the branch that should be resumed. Null should be provided for the branch root.</li> <li>input_binding key is used to provide the required inputs for an execution which is waiting for inputs. The input_binding value must be an object using the format: {input_name: input_value}</li> </ul>	Yes – but it can be empty and use the default values.	brachId default value is null     input_binding only required when resuming an execution which has the pauseReason INPUT_REQUIRED. See Execution Pauses

### Resume without inputs:

```
{
    "action":"RESUME",
    "data":{
        "branchId":null
    }
}
```

### Resume with inputs:

#### Response status codes:

Code	Meaning	Returned When
200	Successful (OK)	Successful. If there are failures it will be reflected in the response body.
400	Bad request	If the request was wrong. For example, if reassign without username data.

#### Response entity body:

• on success: Returns a JSON object with the following format:

```
{
    "executionId":"3332190961082830376",
    "executionName":"mock flow1",
    "result":"SUCCESS"
},
{

"executionId":"3098745634785645678",
    "executionName":"mock flow2",
    "result":"FAILED_ALREADY_COMPLETED"
}
]
```

The result is predefined value.

Values are: SUCCESS, FAILED\_ALREADY\_PAUSED, FAILED\_ALREADY\_COMPLETED, FAILED\_ALREADY\_CANCELED, FAILED\_ALREADY\_RUNNING, FAILED\_NOT\_FOUND, FAILED\_PENDING\_PAUSE, FAILED\_SYSTEM\_FAILURE, FAILED\_FORBIDDEN, FAILED\_BAD\_REQUEST;

## **Execute a Flow by UUID**

Request: POST /executions

**Description**: Executes a flow specified by UUID.

Request entity body:

Attribute	Туре	pe Description		Default
flowUuid	String	Flow ID	Yes	
runName	String	Execution run name	No	Flow name
logLevel	_evel String Execution log level. The logLevel attribute receives one of these values: STANDARD, EXTENDED		No	Flow log level
inputs	String	Execution bound inputs	No	

The body of this request must include a JSON object with the following format:

• There is an option to change the group alias mapping during a specific flow execution, by specifying an input called OO\_ALIAS\_GROUP\_MAPPING.

For example to map the group alias newAlias to the worker group group name provide the following input:

```
"inputs":
{
"OO_ALIAS_GROUP_MAPPING":"{\"newAlias\":\"group name\"}"
.
.
.
.
}
```

inputs and runName, are optional and can be omitted.

Note: If the flows was defined with inputs which are either set as prompt user or/and are required, the flow will pause.

LogLevel is also optional – if not specified, the default level for the given flow will be used.

The logLevel attribute receives one of these values: STANDARD, EXTENDED.

#### Response status codes:

Code	Meaning	Returned When
201	Created	A new flow execution was created.
400	Bad Request	One of the arguments are not correct.

### Response entity body:

• **on success**: Returns a string which represents execution id.

In the response, the Location header will contain the REST request relative path for retrieving information about the steps executed so far.

/executions/8d52dfc3-1de5-48d4-9c2a-887718de4696/steps

See the <u>Get Execution</u> API for more information.

### **Ad-hoc Flow Execution**

Request: POST /executions

**Description**: Ad-hoc Flow execution enables executing a flow without the need to first deploy the flow by providing the AFL flow xml.

Note: This feature will work only when authentication is not enabled in Central.

**Note**: You can view the afl\_xml\_schema.xsd file, which describes the HP 00 flow AFL (Automation Flow Language). You can view this file in the online help, or download it from <online- help folder>/ Content/Resources/OtherDocs/. You can also download this file from HPLN, located in the Operations Orchestration 10.x folder in the Resources Tab.

#### Request entity body:

The body of this request must include a JSON object with the following format:

 There is an option to change the group alias mapping during a specific flow execution, by specifying an input called OO\_ALIAS\_GROUP\_MAPPING.

For example to map the group alias newAlias to the worker group group name provide the following input:

The aflContent must include a JSON encoded AFL flow. inputs and runName, are optional and can be omitted.

logLevel is also optional – if not specified, the system default level will be used.

The logLevel attribute receives one of these values: STANDARD, EXTENDED.

#### Response status codes:

Code	Meaning	Returned When
201	Created	A new flow execution was created.
400	Bad Request	

#### Response entity body:

• on success: Returns a string which represents execution id.

In the response, the **Location** header will contain the REST request relative path for retrieving information about the steps executed so far.

/executions/8d52dfc3-1de5-48d4-9c2a-887718de4696/steps

## **Flow Execution Status**

The following are the possible values of the status attribute, which appears in the APIs:

Status	Description	
RUNNING	The flow execution is in progress.	
COMPLETED	The flow has finished. In order to understand the result (for example, success or failure) use the resultStatusType attribute.	
SYSTEM_ FAILURE	The execution failed due to an unexpected error in the system.	
PAUSED	The flow execution paused. For pause reasons, see the <u>Execution Pauses</u> API.	
PENDING_ PAUSE A flow execution pause request was submitted, and the system is waiting for an action to complete in order enter the pause state.		
CANCELED	The flow execution was canceled by the user.	
PENDING_ CANCEL	A flow execution cancel request was submitted, and the system is waiting for an action to complete in order to cancel the execution.	

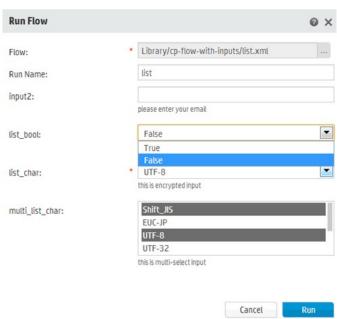
## **Flow Input**

Defines for the client how an input should be presented to the end user.

Attribute	Туре	Description	Comments
uuid	String	The UUID of this input.	null is possible
name	String	A unique name of this input.	
valueDelimiter	String	The expected delimiter in the value, in case this is a multiple value input.	null is possible
description	String	A localized description of this input, this provides more information to the user.	
encrypted	Boolean	Indicates whether this is a classified input. It is advised to mask the user input in the presentation.	
multiValue	Boolean	Indicates whether multiple values are expected. They will be delimited by the valueDelimiter attribute.	
mandatory	Boolean	Set if the user must provide this input. In this case the attribute is true and the user does not provide the required input, the operation which requests this input will fail.	
sources	Array	Suggested input values for the user.	null is possible
type	Predefined Value	String: Indicates that a free text input is expected.  SelectionList: User should choose value/values from the supplied sources.	
validationId	String	For future use.	Would be null. Please ignore this attribute.
defaultValue	String	A default value for this input. This is a hint for the UI and could be used by the user.	null is possible

### Example from Central UI:

input2, list\_bool, list\_char, multi\_list\_char are flow inputs.



#### **Example:**

```
[
   {
      "uuid": "8e1b1288-3f1a-45ef-b23b-cbdf21bb607b",
      "name": "input2",
      "valueDelimiter":",",
      "description": "please enter your email",
      "encrypted":false,
      "multiValue":false,
      "mandatory":false,
      "sources":null,
      "type": "String",
      "validationId":null,
      "defaultValue":null
   },
      "uuid":"fdd88ec2-b76f-4aec-a5af-509549bd41fb",
      "name":"list_bool",
      "valueDelimiter":",",
      "description": "choose yes or no",
      "encrypted":false,
      "multiValue":false,
      "mandatory":false,
       "sources":[ "True",
          "False"
      1,
      "type": "SelectionList",
      "validationId":null,
      "defaultValue":null
   },
      "uuid": "3406b528-a856-49d1-82b3-516b7c8243c5",
      "name":"list char",
      "valueDelimiter":",",
      "description": "this is encrypted input",
      "encrypted":false,
      "multiValue":false,
      "mandatory":true,
      "sources":[
          "Shift JIS",
          "EUC-JP",
          "UTF-8",
          "UTF-32",
          "ISO-2022-JP",
          "UTF-16",
          "Windows-31J"
      "type": "SelectionList",
      "validationId":null,
      "defaultValue":null
   },
      "uuid": "c4bcf870-a7f9-4160-8be0-eea2fc4978d4",
      "name":"multi_list_char",
       "valueDelimiter":",",
      "description": "this is multi-select input",
      "encrypted":false,
```

```
"multiValue":true,
"mandatory":false,
"sources":[
    "Shift_JIS",
    "EUC-JP",
    "UTF-8",
    "UTF-32",
    "ISO-2022-JP",
    "UTF-16",
    "Windows-31J"
],
    "type":"SelectionList",
    "validationId":null,
    "defaultValue":null
}
```

## **Purge Debugger Execution Events**

Request: DELETE /debugger-events

**Description**: Purges debugger events of remote executions.

This command is useful for keeping the database clean from debugger events, which become useless after executions have completed and also affect the size and memory the database occupies.

#### **Request parameters:**

Attribute	Туре	Description	Required	Default
endedBefore	Long	Time to use as upper limit for purging	Yes	
maxAmount	Long	Max number of executions to purge	No	100

#### **Example:**

DELETE /debugger-event?endedBefore=1411998175833

DELETE /debugger-event?endedBefore=1411998175833&maxAmount=1000

## Response status codes:

Code	Meaning	Returned When
200	Successful (OK)	Successful. If there are no results, the result will be empty (which is OK).
400	BadRequest	If any of the arguments are invalid.
403	Forbidden	The user attempting to execute this command does not have the Manage Data Cleanup permission.

### Response entity body:

• on success: returns the number of purged executions.

## **Purge Execution Step Data, Inputs and Outputs**

Request: DELETE /executions

**Description**: Purges execution data for runs matching the given criteria. It is possible to purge all execution data (including the execution summaries), or only specific items (flow inputs, flow outputs and/or steps).

#### **Request parameters:**

Attribute	Туре	Description	Required	Default value
endedBefore	Long	Time to use as upper limit for purging	Yes	
maxAmount	Integer	Max number of executions to purge	No	100
purgeItems	Predefined Value	List of items that should be purged. Valid values: flowInputs, flowOutputs, steps. If not specified, will purge all data for executions (including execution summaries).	No	
statuses	Predefined Value	List of execution statuses according to which the relevant execution will be purged. Valid values:  COMPLETED, COMPLETED_RESOLVED, COMPLETED_DIAGNOSED, COMPLETED_ERROR, COMPLETED_NO_ACTION_TAKEN, COMPLETED_CUSTOM SYSTEM_FAILURE, CANCELED.  If not specified, will not filter according to status.	No	
flowUuids	String	Purge data for executions of the given flow UUIDs.  If not specified, will not filter according to flow UUID.	No	

#### **Examples:**

- DELETE /executions?endedBefore=1445421975041&flowUuids=2da44b9a-2161-47c5-94a9-864920bedef8
  - Purges all run data (execution summaries, steps, flow inputs and outputs) for runs of the flow with UUID 2da44b9a-2161-47c5-94a9-864920bedef8 which ended before 2015-10-21 10:06:15 UTC. Up to 100 runs will be purged.
- DELETE /executions?endedBefore=1445421975041&statuses=SYSTEM\_FAILURE,CANCELED &flowUuids=2da44b9a-2161-47c5-94a9-864920bedef8
   Purges all run data (execution summaries, steps, flow inputs and outputs) for runs with status SYSTEM\_FAILURE or CANCELED which ended before 2015-10-21 10:06:15 UTC. Up to 100 runs will be purged.
- DELETE /executions?endedBefore=1412150176345&maxAmount=200&purgeItems=steps Purges step data only, for runs which ended before 2014-10-01 07:56:16 UTC. Up to 200 runs will be purged.

#### Response status codes:

Code	Meaning	Returned When
200	Successful (OK)	Successful. The requested contents were deleted.
400	Bad Request	If any of the parameters are invalid.
403	Forbidden	The user attempting to execute this command does not have the ManageData Cleanup permission.

#### Response entity body:

• on success: Returns the amount of executions whose summaries/steps/inputs/outputs were purged.

## **Delete StepLog data**

Request: DELETE /steps-log

**Description**: Purge step data according to time and amount of executions to purge.

Example: DELETE /steps-log?endedBefore=1412150176345&maxAmount=200

## **Request parameters:**

Attribute	Туре	Description	Default value	Required?
endedBefore	Long	The time in milliseconds to start purging	30 days back (in milliseconds)	No
maxAmount	int	The max amount of executions on which step's data is purged	100	No

#### Response status codes:

Code	Meaning	Returned When
200	Successful (OK)	The step data was deleted successfully.
400	Bad Request	Arguments are invalid
403	Forbidden	The user does not have the permission Manage Cleanup Data

## Response entity body:

• on success: Returns a JSON string of the number of executions that their step data has been purged.

# **Flow Library**

APIs relating to the Flow Library

## **Get Flows Library**

Request: GET /flows/library

**Description**: Retrieves all flows deployed in the system. This returns an ordered list, and contains all the folders and flows in the flow library, ordered according to the tree structure.

#### Response status codes:

Code	Meaning	Returned When
200	Successful (OK)	The requested library was returned.

### Response entity body:

A List of elements which contains all of the flows that exist in the system.

Attribute	Туре	Description	Comments
id	String	The id of node.	For a non-leaf (folder) node, the id is the same as the path. For a leaf node (deployed entity), the id is the entity's id.
name	String	The name of the node.	Folder name or flow name.
parentId	String	The id of the parent node.	Null if this is a root node.
leaf	Boolean	Whether the node is a leaf or not.	leaf is a flow, not leaf = folder
path	String	The path of the node.	
runnable	Boolean	Whether the node is a runnable or not.	
childrenIds	Array of Strings	List of the the node's children id	

#### Example:

```
[{"id":"Library/cp-dotnet/InputsOutputsResponses/flows",
"name":"flows",
"parentId":"Library/cp-dotnet/InputsOutputsResponses",
"leaf":false,
"path": "Library/cp-dotnet/InputsOutputsResponses/flows",
"runnable":false,
"childrenIds":["Library/cp-dotnet/InputsOutputsResponses/flows/DOTNET_Action inputs and
outputs 2 op.xml", "Library/cp-dotnet/InputsOutputsResponses/flows/DOTNET Action inputs
and outputs.xml"]},
{"id":"0e98f028-3a59-4cce-9196-4690bd48ea95",
"name": "DOTNET_Action inputs and outputs 2 op",
"parentId":"Library/cp-dotnet/InputsOutputsResponses/flows",
"leaf":true,
"path":"Library/cp-dotnet/InputsOutputsResponses/flows/DOTNET_Action inputs and
outputs 2 op.xml",
"runnable":true, "childrenIds":[]}]
```

## **Read Next Level of Library Tree**

Request: GET /flows/tree/level

**Description**: Returns a flat list of all tree Items under the path (lazy loading).

### **Request parameters:**

Attribute	Description	
path	Return the tree items under this path. Default value is root.	No

#### Response status codes:

Code	Meaning	Returned When
200	Successful (OK)	The requested items were found

#### Response entity body:

• on success: Returns a JSON object with the following format:

```
{
           "id":"library/Accelerator Packs",
           "name": "Accelerator Packs",
           "leaf":false,
           "path": "Library/Accelerator Packs",
           "runnable":false,
           "children":null
       },
           "id":"library/How Do I flows",
           "name": "How Do I flows",
           "leaf":false,
           "path":"Library/How Do I flows",
           "runnable":false,
           "children":null
        }
]
```

## **Get Flow Details**

Request: GET /flows/{uuid}

**Description**: Returns flow properties by the uuid.

#### Request path variables:

Attribute	Description
uuid	The flow uuid

#### Response status codes:

Code	Meaning	Returned When	
200	Successful (OK)	The requested flow was found.	
404	Not Found	The requested flow was not found or the user does not have permission to view it or the uuid was empty	

#### Response entity body:

• on success: Returns a JSON object with the following format:

```
{
    "id":"1fe1be31-2c78-40dd-8326-b8ca527e5587",
    "name":"Recently Run",
    "path":"Library/Utility Operations/Date and Time/Recently Run.xml",
    "description":"flow desciption",
    "cpName":"HP00-oo-base", "version":"version111"
    "logLevelInfo":{
        "logLevel":"EXTENDED",
        "logLevelSource":"SYSTEM"
    }
}
```

## **Get Flow Inputs**

Request: GET /flows/{uuid}/inputs

**Description**: Retrieves a list of flow's inputs by its UUID.

#### Request path variables:

Attribute	Description	
uuid	The flow uuid	

#### Response status codes:

Со	de	Meaning	Returned When	
20	0	Successful (OK)	The requested flow's inputs were found	
40	14	Not Found	The requested flow was not found or the user does not have permission to view it or the uuid was empty	

#### Response entity body:

]

• on success: Returns a JSON object with the following format:

```
[
   {
       "uuid": "c4454566-6bb5-4be9-9824-2a08945f1574",
      "name": "message",
      "valueDelimiter":",",
       "description":"",
      "encrypted":false,
      "multiValue":false,
       "mandatory":true,
       "sources":null,
      "type": "String",
      "validationId":null,
      "defaultValue":null
   },
   {
      "uuid": "cdac00b3-f550-4cd5-a3eb-f15d2f80fd78",
       "name":"title",
      "valueDelimiter":",",
      "description":"",
       "encrypted":false,
      "multiValue":false,
       "mandatory":false,
       "sources":null,
      "type":"String",
      "validationId":null,
       "defaultValue": "Status message"
   }
```

## **Get Flow Outputs**

Request: GET /flows/{uuid}/outputs

**Description**: Retrieves a list of all the outputs defined for the flow with the requested unid. The list of outputs retrieved will contain only outputs defined in the flow properties.

### Request path variables:

Attribute	Description	
uuid	The requested flow's uuid.	

#### Example:

GET /flows/22de91c4-f651-42fd-a404-1bf0ca921f36/outputs

#### Response status codes:

Code	Meaning	Returned When	
200	Successful (OK)	The requested flow's inputs were found.	
404	Not Found	The requested flow was not found or the user does not have permission to view it or the uuid was empty.	

#### Response entity body:

An array which contains all of the outputs that are defined for the flow. Each element in the array represents an output of

The returned array is not ordered.

Attribute	Туре	Description	Comments
name	String	The name of the output.	

#### Example:

```
[
{ "name":"Result"
},
{ "name":"output2"
},
{ "name":"output1"
}
]
```

## **Get Flow Settings**

Request: GET /flows/{UUID}/settings

**Description**: Retrieves execution settings for the specified flow.

### Request path variables:

Attribute	Description
UUID	The flow UUID

### Example:

GET /flows/8aff6b34-15a2-11e5-b60b-1697f925ec7b/settings

### Response status codes:

Code	Meaning	Returned When
200	ОК	The flow settings were found
404	Not Found	The specified flow does not exist or the user is not entitled to view it

### Response entity body:

Attribute	Туре	Description	
logLevelInfo	Object	The object contains two strings:  logLevel: The run log level (persistence level) of this flow.  Possible values: STANDARD, EXTENDED  logLevelSource: Indicates whether the log level is taken from the system default, or is explicitly set for this flow.  Possible values: SYSTEM, FLOW	
flowTimeout	Integer or null	Possible values:  • null: This flow has no explicit timeout setting. The system default timeout will be used instead (see <a href="Get General Setting by Key">Get General Setting by Key</a> ).  • 0: This flow is explicitly set to have no timeout.  • Positive number: This flow is explicitly set to have the specified execution timeout, in minutes.	

### Example:

```
{
    "logLevelInfo":{
        "logLevel": "STANDARD",
        "logLevelSource": "SYSTEM"
    },
    "flowTimeout": null
}
```

# **Update Flow Settings**

Request: PUT /flows/{UUID}/settings

**Description**: Sets execution settings for the specified flow.

Request path variables:

Attribute	Description
UUID	The flow UUID

### Request entity body:

See response entity body if

Attribute	Туре	Description
logLevelInfo	Object	This object should contain a single property named logLevel.  Possible values for logLevel:  null: Remove the explicit log level for this flow (use the system default log level).  One of the predefined logLevel values (see Get Flow Settings).
flowTimeout	Integer or null	See possible values for flowTimeout in Get Flow Settings.

#### Example:

### Response status codes:

Code	Meaning	Returned When
204	Successful (No Content)	The flow settings were updated.
400	Bad Request	The request body is invalid.
403	Forbidden	The user does not have the Manage Content Packs permission.
404	Not Found	The specified flow does not exist or the user is not entitled to view it.

## **Scheduler**

The scheduler API allows you to schedule flow executions. You can specify a schedule to run for a specific occasion. You can also setup recurring schedules for a flow for a repeated task. These APIs enable you to manage schedules, for example create new schedules.

## **Create New Flow-Schedule**

```
Request: POST /schedules
```

**Description**: Add a new schedule for a flow execution.

#### Request entity body:

The body of this request must include a JSON object with the following format:

```
JSON for a scheduled flow with a CRON triggering expression:
```

```
"flowScheduleName": "Scheduled Flow Created By REST",
        "flowUuid": "c34de7d6-14cc-4a1c-b25e-85afbb064359",
        "triggerExpression":"0 10 10 ? * 6",
       "startDate": "1314079869000",
       "endDate": 1491302669536,
       "runLogLevel": "STANDARD",
       "username": "DavisJ",
       "username": "DavisJ",
        "inputPromptUseBlank": true,
        "timeZone": "Asia/Amman",
       "inputs":
                  "input1": "value for input1",
                  "inputn":"value for inputn"
               }
}
JSON for a scheduled flow with a simple triggering expression:
    {
         "flowScheduleName": "Scheduled Flow Created By REST",
         "flowUuid": "c34de7d6-14cc-4a1c-b25e-85afbb064359",
         "triggerExpression":"*/60000",
         "startDate": 1314079869000,
         "endDate": 1491302669536,
         "username": "DavisJ",
         "numOfOccurrences": 5,
         "runLogLevel": "STANDARD",
         "timeZone": "Asia/Amman",
         "inputPromptUseBlank": false,
         "inputs":{
             "input1": "value for input1",
             "inputn": "value for inputn"
         }
    }
```

• If endDate is not set, by default, it receives a value of 0.

- If username is not set, by default, it receives a value of null.
- The trigger expression should be either a valid cron expression or a simple expression according the pattern below.
- If you use the **cron** expression, you can validate it using an <u>expression validity</u>.
- If you want to use a simple trigger expression (every x minutes) you should use the syntax according to the following example:

```
*/6000 = run every 60000 milliseconds (every minute)
```

**Note**: If you use a **cron** expression you cannot add the **numOfOccurences** attribute as it may conflict with the **cron** expression. In addition, if you use simple triggers and add both end time and number of occurrences, the triggering ends according to the number of occurrences.

#### Response status codes:

Code	Meaning	Returned When
201	Created	A schedule was created successfully.
400	Bad Request	The user does not have Manage Schedules permission.
403	Forbidden	

#### Response entity body:

• on success: Returns a JSON object of the created schedule with the following format:

```
{
"id": "1347298851037",
"flowScheduleName": "Scheduled Flow Created By REST",
"flowUuid": "c34de7d6-14cc-4a1c-b25e-85afbb064359",
"triggerExpression": "*/60000",
"startDate": 1314079869000,
"endDate": 1491302669536",
"username": "DavisJ",
"numOfOccurrences": 5,
"runLogLevel": "STANDARD",
"timeZone": "Asia/Amman",
"nextFireTime": null,
"prevFireTime": null,
"enabled": false,
"inputPromptUseBlank": false,
           "inputs":{
                "input1": "value for input1",
                "inputn": "value for inputn"
           }
       }
```

In addition, a location header containing a URI to retrieve the created schedule for example:

```
/schedules/1347298851037
```

```
{
    "flowScheduleName": "Scheduled Flow Created By REST",
    "flowUuid": "c34de7d6-14cc-4a1c-b25e-85afbb064359",
    "triggerExpression": "*/60000",
    "startDate": 1314079869000,
    "endDate": 1491302669536,
    "username": "DavisJ",
    "numOfOccurrences": 5,
    "runLogLevel": "STANDARD",
    "timeZone": "Asia/Amman",
    "inputPromptUseBlank": true,
    "inputs":{
        "inputs": "value for input1",
        .
        .
        "inputn": "value for inputn"
}
```

## **Enable or Disable Flow-Schedule**

Request: PUT /schedules/{ids}/enabled

**Description**: Enable or disable existing flow-schedules.

#### Request path variables:

Attribute	Description
ids	The identifiers of the flow-schedules to enable or disable.

### Request entity body:

true or false

#### Response status codes:

Code	Meaning	Returned When
204	Successful (No Content)	The flow-schedules were updated successfully.
400	Bad Request	
403	Forbidden	The user does not have Manage Schedules permissions.

### Request entity body:

The body of this request needs to include a JSON value of either true to enable the schedules or false to disable them.

## **Delete Flow-Schedule**

Request: DELETE /schedules/{ids}

**Description**: Deletes flow-schedules according to the specified IDs.

### Request path variables:

Attribute	Description
ids	The identifiers of the flow-schedules to delete.

#### Response status codes:

Code	Meaning	Returned When
200	Successful (OK)	All specified flow-schedules were either deleted successfully, or did not exist to begin with.
400	Bad Request	
403	Forbidden	The user does not have Manage Schedules permissions.

## Response entity body:

• on success: Returns a JSON array of the deleted schedule IDs

## **Get Flow-Schedules**

Request: GET /schedules

**Description**: Returns all existing flow-schedules headers.

### Response status codes:

Code	Meaning	Returned When
200	OK	The requested flow-schedules were found.
403	Forbidden	The user does not have View Schedules or Manage Schedules permission.

#### **Request parameters:**

Attribute	Туре	Description	Is required?	Default value
start	Integer	The page number to return (starting with 1 for the first page of results).	No	1
pageSize	Integer	The number of results in each page.	No	50
direction	Predefined Value	The direction in which to sort the results: ASC for ascending or DESC for descending.	No	ASC
orderBy	Predefined Value	The schedule property by which to sort the results: scheduleName, flowName, nextFireTime, prevFireTime, scheduleState Or username.	No	scheduleName
filter	String	String to filter by.	No	No filter

#### Example:

GET /schedules?start=3&pageSize=20&direction=DESC&orderBy=nextFireTime&filter=my-schedule

## Response entity body:

• on success: Returns a JSON array, containing all existing flow-schedules headers, with the following format:

## **Get Flow-Schedule Details**

Request: GET /schedules/{id}

**Description**: Returns details about a flow-schedule specified by ID.

### Request path variables:

Attribute	Description
id	The identifier of the flow-schedule to retrieve.

#### Response status codes:

Code	Meaning	Returned When
200	ОК	The requested flow-schedule was found.
403	Forbidden	The user does not have View Schedules or Manage Schedules permission.
404	Not Found	The requested flow-schedule was not found.

#### Response entity body:

• on success: Returns a JSON object of the flow-schedule details with the following format:

```
"id": "1399455773960",
       "flowScheduleName": "Scheduled Flow Created By REST",
       "flowUuid": "c34de7d6-14cc-4a1c-b25e-85afbb064359",
       "triggerExpression": "0 10 10 ? * 6",
       "startDate": 1399455780000,
       "endDate": 1491302669536,
       "numOfOccurrences": null,
       "timeZone": "Asia/Amman",
       "username": "admin",
       "runLogLevel": "STANDARD",
       "nextFireTime": 1399619400000,
       "prevFireTime": -1,
       "enabled": true,
       "inputPromptUseBlank": false,
       "inputs":{
           "input1": "value for input1",
           "input2": "value for input2"
       }
}
```

## **Update Flow-Schedule**

Request: PUT /schedules/{id}

**Description**: Updates an existing flow-schedule. Includes a list of values that can be updated.

#### Request path variables:

Attribute	Description
id	The identifier of the flow-schedule to update.

### Request entity body:

The body of this request needs to include a JSON object with the following format:

```
"flowScheduleName": "Scheduled Flow Created By REST",
   "flowUuid": "c34de7d6-14cc-4a1c-b25e-85afbb064359",
   "triggerExpression": "0 10 10 ? * 6",
   "startDate": 1376072040000,
   "endDate": 1377334800000,
   "runLogLevel": "STANDARD",
   "timeZone": "Asia/Amman",
   "inputPromptUseBlank": false,
   "inputs":{
        "inputs": "value for input1",
        .
        .
        "inputn": "value for inputn"
}
```

#### Response status codes:

Code	Meaning	Returned When
200	ОК	Returned when update schedule successfully
400	Bad Request	
403	Forbidden	The user does not have Manage Schedules permission.

#### Response entity body:

• on success: Returns a JSON value: true

## **Dashboard**

The Dashboard workspace reflects the system's ROI, and analyzed flow aggregation. It provides statistical information about the system (popular flows, result distribution, execution time, and so on) and financial information about the return on investment. This API allows you to get the statistic information in order to generate the reports for analyzing information.

## **Get Statistics**

Request: GET /executions/statistics

**Description**: Returns a flows statistic info (list of FlowStatisticsDataVO): ROI, number of executions, average execution time and result distribution.

#### **Request parameters:**

Attribute	Description	Туре	Required
top	Get top N results	Integer	No
measurements	Which statistics to display. If nothing is set then the four statistics are displayed. The following options are available: roi, numOfExecutions, avgExecutionTime, resultDistribution.		No
sortBy	The following options are available: roi, numOfExecutions, avgExecutionTime  If nothing is set then:  If the measurements list is empty, then the sort is set to numOfExecutions.  If the Measurements are not empty, then nothing is sorted. If sortBy is set, then it should be contained in measurement (if supplied).	Predefined Value	No
sortDescending	Default is descending.	Boolean	No
endedBefore	Default is now.	Long	No
endedAfter	Default is one week ago.	Long	No

#### **Example:**

GET /executions/statistics?sortBy=avgExecutionTime&endedBefore=1415176455471&top=3

#### Response status codes:

Code	Meaning	Returned When
200	OK	Operation was successful
400	Bad Request	<ul> <li>Wrong measurements value.</li> <li>Wrong sortByvalue. It must be included in the measurements, unless it's empty.</li> <li>Ended after &gt; Ended Before</li> </ul>
403	Forbidden	The user does not have dashboard read permission.

## Response entity body:

]

```
List<FlowStatisticsDataV0>:
```

```
"flowUuid" : 7f2f68-ef48-4a-4a91-bb11-5fadf44bebee",
 "flowPath" : "Library/Repo9x/Dev/ROI/ROI - Basic.xml",
 "flowRoi" : 30.0,
 "numberOfExecutions" : 3 "averageExecutionTime" : 11000,
 "resultsDistribution" : [
    "type" : "RESOLVED",
    "amount" : 3
   }
  ]
},
  "flowUuid" : "0b6d9c00-2a34-4c63-8534-4a364d64272",
  "flowPath" : "Library/Repo9x/Dev/ROI/ROI - subflow.xml",
  "flowRoi" : 1830.0,
  "numberOfExecution" : 3,
  "averageExecutionTime" : 1000,
  "resultsDistribution" : [
    {
     "type" : "SYSTEM_FAILURE",
     "amount" : 2
    },
     "type" : "RESOLVED",
     "amount" : 3
    }
 }
```

# **Deployment**

## **Deploy Content Packs**

Request: PUT /content-packs/{cpFileName}

**Description**: Deploys a content pack. The file extension should not be provided in the name.

#### Response status codes:

Code	Meaning	Returned When
201	Created	Deployment succeed
403	Forbidden	The user does not have Manage Content Packs permission.
417	Expectation Failed	Deployment failed

#### **Example:**

/content-packs/base-cp

#### Request path variables:

Attribute	Description	Required
name	The name of the content pack to be deployed.	Yes

#### Note:

• The body of the request should contain the contents of the content pack file to be deployed.

#### Response entity body:

• on success: Returns a JSON value: true

```
{
"aggregatedSeverity":"Info",
"contentPackResponses":{
"content pack file name.jar":{
"contentPackUUID":" a4618f99-309d-4537-b67c-e43dd9f73baa",
"contentPackName":"content pack filename.jar",
"message":"content pack file name.jar (author: date:)",
"responses":[
{
"contentPackName":"content pack file name.jar",
"responseCategory":"Success",
"level":"Info",
"message":"Successfully deployed content pack file name.jar"
}
]
}
}
```

The aggregatedSeverity and level attribute receives one of the following values: Info, Warning, and Error.

The responseCategory attribute receives one of the following values:

- Success: The content pack was deployed successfully.
- ContentPackFile: The content pack file was invalid.
- FlowDependency: Cannot deploy the content pack because of missing flow dependency.
- OperationDependency: Cannot deploy the content pack because of missing operation dependency.
- Overwrite: Cannot deploy the content pack because it can't overwrite the existed one because of flow/operation dependencies issues.

- ScheduledFlow: A list of scheduled flows that will be affected/deleted if the deployment will be carried out (since the deployment is trying to delete a flow that is scheduled to run).
- Exception: Cannot deploy the content pack because of an unexpected exception.
- on error: Returns a JSON value:

## How can I deploy content packs with progress?

- 1. <u>Create Deployments</u> returns deploymentProcessId
- 2. <u>Upload the Deployment Process File</u> to the given deploymentProcessId
- 3. Run a Specific Deployment Process to the given deploymentProcessId
- 4. The next step is to request <u>Get the Deployment Process Object</u>. There are two kinds of responses:
  - a. "status": "RUNNING" with data about the progress
  - b. "status": "FINISHED" with data about the result

## **Create Deployments**

Request: POST /deployments

**Description**: Create a deployment process object and return the id to the client. You can also use this process for deleting content packs.

#### Response status codes:

Code	Meaning	Returned When
201	Created	Deployment progress object is created.
403	Forbidden	The user does not have Manage Content Packs permission.

#### JSON response example:

```
{
    "deploymentProcessId":123
}
```

# **Upload the Deployment Process File**

Request: POST /deployments/{deploymentProcessId}/files

**Description**: Uploads one or more content pack files, and associates them with an existing deployment process (see <u>Create Deployments</u>). The request should be formatted according to the "multipart/form-data" standard for uploading files to a web server (RFC 2388).

Note: The request body should be the contents of the content pack files to be deployed.

#### Request path variables:

Attribute	Description
deploymentProcessId	The deployment process ID to associate the files with. The ID is returned when creating a new deployment process.

#### Example:

POST /deployments/109600004/files

#### Response status codes:

Code	Meaning	Returned When	
200	OK	The files were uploaded and associated with the specified deployment process.	
400	Bad Request	Some or all of the uploaded files have failed basic validation.	
403	Forbidden	The user does not have Manage Content Packs permission.	
404	Not Found	The deployment process object with the specific id does not exist.	
409	Conflict	Some or all of the uploaded content packs have already been added to this deployment process.	
500	Internal Server Error	The HTTP request was not a valid "multipart/form-data" request (RFC 2388).	

#### JSON response example:

The response body includes details for each of the uploaded files. The **signDetails** property contains the content pack's digital signature details. The **deleteUrl** and deleteType properties represent a REST request, which you can send to remove the particular file from this deployment process.

```
"files":
[
    "name":"cp-signed.jar",
    "size":10095.
    "fileUploadId":110800009,
    "deleteUrl":"/deployments/109600005/files/110800009",
    "deleteType": "DELETE",
    "signDetails":
      {"signStatus": "signed",
      "signedBy":"CN=qa-MAINDC-CA, DC=qa, DC=ad, DC=com",
      "warnings":[],
      "certs":
      [
           "certType":"X.509",
           "certDn": "CN=Administrator, CN=Users, DC=qa, DC=ad, DC=com",
           "certKeystoreEntryAlias":null,
          "validityTimeFrom":1417599979000,
           "validityTimeNotAfter":1480758979000,
           "validityTimeNotBefore":0,
           "supportCodeSign":false
        },
           "certType":"X.509",
           "certDn": "CN=qa-MAINDC-CA, DC=qa, DC=ad, DC=com",
           "certKeystoreEntryAlias":null,
```

# **Run a Specific Deployment Process / Delete Process**

Request: PUT /deployments/{deploymentProcessId}

**Description**: Run the specific deployment process. Make sure that no other process is running.

## Request path variables:

Attribute	Description
deploymentProcessId	The requested deployment process id. The id is returned when creating a new deployment process.

## **Request parameters:**

Attribute	Туре	Description	Is required?	Default value
force	Boolean	Deploy/delete even when there are warnings (for example, scheduled runs for a flow being deleted).	No	false

## **Examples:**

PUT /deployments/12345?force=true

PUT /deployments/12345

## Response status codes:

Code	Meaning	Returned When
204	No Content	The deployment process has started successfully.
403	Forbidden	The user who executed this command does not have permission to manage content packs.
404	Not Found	The requested deployment process is not found.
409	Conflict	Another deployment is in process.
500	Bad Request	The deployment process status is not PENDING or there are no content packs for deployment and no content packs for deleting, or there are both content packs for deployment and content packs for delete.  In addition:  When this process is already running or finished.  There are no content pack files for deleting.  Both content pack files for deployment and content files for deleting exist together.

# **Get the Deployment Process Object**

Request: GET /deployments/{deploymentProcessId}

**Description**: Gets the status and details of a previously-created deployment process. A deployment process is usually used when <u>deploying files with progress</u>, but can also be used for <u>deleting a content pack</u>.

### **Example:**

/deployments/3332190961082830376

## Request path variables:

Attribute	Description
deploymentProcessId	The deployment process ID. The ID is returned when creating a new deployment process.

### Response status codes:

Code	Meaning	Returned When
200	OK	The specific deployment process was found.
403	Forbidden	The user does not have Read Content Packs or Manage Content Packs permission.
404	Not Found	The deployment process object with the specific id does not exist.

These are the responses:

- status: RUNNING with data about the progress.
- status:FINISHED with data about the result.
- status: PENDING when the deployment was created and files are being uploaded, and before it has started running.

```
"deploymentProcessId": 137100008,
    "status": "PENDING",
    "currentStep": "Downloading files ",
    "currentStepIndex": 0,
    "numOfSteps": 11,
    "numOfSubSteps": 0,
    "currentSubStep": 0,
    "deploymentResultVO": null
```

If your deployment process is still running, the JSON response appears as follows:

```
{
    "deploymentProcessId": 137100005,
    "status": "RUNNING",
    "currentStep": "Deploying artifacts",
    "currentStepIndex": 12,
    "numOfSteps": 16,
    "numOfSubSteps": 470,
    "currentSubStep": 409,
    "deploymentResultVO": null
}
```

If your deployment process has finished or failed, the JSON appears as follows: {
"deploymentProcessId": 137100005,
"""
"TNITCHEN" "status": "FINISHED",
"currentStep": "Committing data", "currentStepIndex": 16, "numOfSteps": 16, "numOfSubSteps": 1,
"currentSubStep": 0,
"deploymentResultVO": { "aggregatedSeverity": "Info", "contentPackResponses": { "fv11n-test-content-pack-10.10.182.jar": { "contentPackUUID":" a4618f99-309d-4537-b67c-e43dd9f73baa", "contentPackName": "fv11n-test-content-pack-10.10.182.jar", "message": "fv11n-test-content-pack-10.10.182.jar (author: , date: )", "responses": [{ "contentPackName": "fv11n-test-content-pack-10.10.182.jar", "responseCategory": "Success", "level": "Info", "message": "Successfully deployed fv11n-test-content-pack-10.10.182.jar"}] } } }

# **Delete Content Pack from Deployment Process**

Request: DELETE /deployments/{deploymentProcessId}/files/{fileId}

**Description**: Delete a specific content pack from a deployment process.

## Response status codes:

Code	Meaning	Returned When	
204	No Content	The specific file was deleted from deployment process.	
403	Forbidden	The user does not have Manage Content Packs permission.	
404	Not Found	The deployment process object with the specific id does not exist.	

# **Deleting Content Packs**

To delete a content pack(s), you need to perform the following:

1. Create Deployments, returns the deploymentProcessId

```
Example: POST /deployments

JSON response example:
{
  "deploymentProcessId":12345
```

2. Enter the id of the content pack file that you want to delete, to the given deploymentProcessId. See <u>Adding Content Pack Files for Deleting</u>.

Example: POST /deployments/12345/cpsForDelete

3. Run a Specific Deployment Process to the given deploymentProcessId.

Example: PUT /deployments/12345

4. The next step is to request Get the Deployment Process Object.

# **Adding Content Pack Files for Deleting**

Request: POST /deployments/{deploymentProcessId}/cpsForDelete

**Description**: Add content pack files to the deployment process that you want deleted during the process.

## Request path variables:

Attribute	Description
deploymentProcessId	The requested deployment process id. The id is returned when creating a new deployment process.

## Example:

POST /deployments/12345/cpsForDelete

### Response status codes:

Code	Meaning	Returned When
204	No Content	The requested content packs were added to the deployment process.
403	Forbidden	The user who executed this command does not have permission to manage content packs.
404	Not Found	The requested deployment process is not found.
500	Bad Request	The requested content pack is not deployed or the deployment process status is not PENDING.

## Request entity body:

A string array which contains all of the ids of content packs that should be deleted. To acquire the content pack ID see <u>Get Content Packs</u>.

#### Example:

["39d15573-aad6-44b3-a571-39c98c9bd508","a2c87d2a-2192-4087-8387-763d38246d26"]

# **Roll Back Last Deployment**

Request: DELETE /content-packs/last

**Description**: Rolls back the last content pack deployment or deletion. Note that only the last action can be rolled back; you cannot roll back twice in a row.

#### Response status codes:

Code	Meaning	Returned When
204	Successful (no-content)	The last deployed content pack had been removed
400	Bad Request	There was already rollback on the last revision.
403	Forbidden	The user does not have Manage Content Packs permission.
404	Not Found	There is no deployment to rollback.

# **Content Packs**

A content pack is a collection of flows, operations, configuration items (selection lists, system accounts, group aliases, and so on), as well as the binaries required to run actions. A content pack can be created in Studio by an author, or it can be provided by HP or a third party.

The following table lists the metadata for a content pack:

Attribute	Туре	Description	Comments
id	String	The id of the content pack.	
name	String	The name of the content pack.	
version	String	The version of the content pack.	Can be null.
publisher	String	The name of the publisher that created the content pack.	Can be null.
description	String	The description of the content pack.	Can be null.
deploymentDate	Long	Time-stamp in milliseconds when the deployment of the content pack started.	Can be null.
signDetails	SignDeta ilsVO	The signature details of the content pack	

## SignDetailsVO:

Attribute	Туре	Description	Comments
signStatus String		The signature status, can be: signed, notSigned, broken, expired, na	
signedBy String		The issuer distinguished name of the signature.	
warnings	List <string></string>	List of signing warnings	Can be empty.
certs	List< CertSignVO>	List of all signature's CAs.	Can be empty.
trusted boolean		Whether the CA is trusted by OO or not (The CA should be imported into the client.truststore)	

## **CertSignVO**

Attribute	Туре	Description	Comments
certType	String	The type of the certificate	
certDn	String	The subject of the certificate	
certKeystoreEntryAlia s	String	The CA entry alias	
validityTimeFrom	long	The from date of the certificate validity	milliseconds
validityTimeNotAfter	long	The not after (end) date of the certificate validity	milliseconds
validityTimeNotBefore	long	The not before date of the certificate validity	milliseconds
supportCodeSign	boolean	True if the certificate is designed to be a code signer	

## **Get Content Packs**

Request: GET /content-packs

**Description**: Retrieves a list of all the deployed content packs and with the related details.

### **Request parameters:**

Attribute	Туре	Description	Is required?	Default value
active	Boolean	Allows you to retrieve either a list of all content packs including content (flows, operations and configuration items) and binaries or content packs including just content.	No	False

#### Example:

GET /content-packs

GET /content-packs?active=false

#### Response status codes:

Code	Meaning	Returned When
200	OK	The requested content pack was returned.
403	Forbidden	The user who executed this command does not have permission to view content packs.

#### Response entity body:

An array which contains all of the content packs which are deployed in the central.

Each element in the array represents a content pack. See the content pack meta-data table.

The returned array is ordered by descending deployment times, in other words, the content pack that was deployed last will be first.

## Example:

```
"name": "cp-with-only-success-flow",
"version":"10.30.2",
"id": "a4deec31-f10e-4249-9a71-7309fe0dbc5a",
"publisher":"00 Tests",
"description": "HP 00 cp-with-only-success-flow Test Content Pack",
"deploymentDate":1418208680626,
"deployedBy":"anonymousUser",
"signDetails":
"signStatus": "signed",
"signedBy": "CN=qa-MAINDC-CA, DC=qa, DC=ad, DC=com",
"warnings":[],
"certs":
"certType":"X.509",
   "certDn": "CN=Administrator, CN=Users, DC=qa, DC=ad, DC=com",
   "certKeystoreEntryAlias":null,
   "validityTimeFrom":1417599979000,
   "validityTimeNotAfter":1480758979000,
   "validityTimeNotBefore":0,
   "supportCodeSign":false
 },
   "certType":"X.509",
   "certDn": "CN=qa-MAINDC-CA, DC=qa, DC=ad, DC=com",
   "certKeystoreEntryAlias":null,
   "validityTimeFrom":1390826569000,
   "validityTimeNotAfter":1706359968000,
```

```
"validityTimeNotBefore":0,
    "supportCodeSign":false
    }
],
    "trusted":false
    }
},
    Another one......
```

## **Get Single Content Pack Details**

Request: GET /content-packs/{id}

**Description**: Retrieves details of the specified deployed content pack.

### Request path variables:

Attribu	Description	Туре
id	The requested content pack's id. The id may be acquired by retrieving the list of all content packs and extracting the id of element of the required content pack by its name.	int

### **Example:**

GET /content-packs/b137e165-f4f7-4201-b262-2265c8085d27

#### Response status codes:

Code	Meaning	Returned When
200	OK	The requested content pack was returned.
401	Unauthenticated	The user did not authenticate and anonymous authentication is not allowed.
403	Forbidden	The user who executed this command does not have permission to view content packs.
404	Not Found	The requested content pack was not found.

### Response entity body:

A content pack element which represents the details of requested Content Pack. See the content pack meta-data table.

```
"name":"cp-with-only-success-flow",
"version":"10.30.2",
"id":"a4deec31-f10e-4249-9a71-7309fe0dbc5a",
"publisher":"00 Tests",
"description": "HP 00 cp-with-only-success-flow Test Content Pack",
"deploymentDate":1418208680626,
"deployedBy":"anonymousUser",
"signDetails":
"signStatus":"signed",
"signedBy":"CN=qa-MAINDC-CA, DC=qa, DC=ad, DC=com", "warnings":[],
"certs":
"certType":"X.509",
     "certDn": "CN=Administrator, CN=Users, DC=qa, DC=ad, DC=com",
     "certKeystoreEntryAlias":null,
     "validityTimeFrom":1417599979000,
     "validityTimeNotAfter":1480758979000,
"validityTimeNotBefore":0,
     "supportCodeSign":false
     "certType":"X.509",
     "certDn": "CN=qa-MAINDC-CA, DC=qa, DC=ad, DC=com",
     "certKeystoreEntryAlias":null,
     "validityTimeFrom":1390826569000,
     "validityTimeNotAfter":1706359968000,
"validityTimeNotBefore":0,
     "supportCodeSign":false
],
"trusted":false
}
```

## **Get Content Pack Contents Tree**

Request: GET /content-packs/{id}/content-tree

**Description**: Returns a flat list that of the contents of the content pack in tree-nodes format.

## Request path variables:

Attribute	Description
id	The requested content pack's id. The id may be acquired by retrieving the list of all content packs and extracting the id of element of the required content pack by its name.

## Example:

GET /content-packs/b137e165-f4f7-4201-b262-2265c8085d27/content-tree

### Response status codes:

Code	Meaning	Returned When
200	OK	The requested content pack's contents were returned.
403	Forbidden	The user who executed this command does not have permission to view content packs.
404	Not Found	The requested content pack was not found.

## Response entity body:

An array of elements which represents one or two trees that contain all of the entities contained in the content pack.

Each element in the array represents a tree node which is either a folder (which isn't a leaf and has children) or a content element (which is a leaf and doesn't not have children).

The returned array is ordered in the following way: first the tree whose root is the "Library" folder, then the tree whose root is the "Configuration" folder. Each tree is ordered alphabetically by the path attribute.

Attribute	Туре	Description	Comments
id	String	The id of node.	For a non-leaf (folder) node, the id is the same as the path. For a leaf node (deployed entity), the id is the entity's id.
name	String	The name of the node.	Folder name or deployed entity name.
parentId	String	The id of the parent node.	Null if this is a root node.
leaf	Boolean	Whether the node is a leaf or not.	
path	String	The path of the node.	
type	Predefined Value	The type of node.  Possible values: FOLDER, FLOW, OPERATION, CATEGORY, DOMAIN_ TERM, GROUP_ALIAS, ROLE_ALIAS, SCRIPTLET, SELECTION_LIST, SYSTEM_ACCOUNT, SYSTEM_ EVALUATOR, SYSTEM_FILTER, SYSTEM_PROPERTY	

#### Example:

```
{ "id":"Library",
"name": "Library",
"parentId":null,
"leaf":false,
"path":
"Library",
"type": "FOLDER"
{ "id":"Library/MyFlows",
"name": "MyFlows",
"parentId": "Library",
"leaf":false,
"path": "Library/MyFlows",
"type": "FOLDER"
},
{
"id": "a3e6572a-8268-4124-9ccb-b3d7e46e5051",
    "name": "my-flow1",
    "parentId": "Library/MyFlows",
    "leaf":true,
     "path": "Library/MyFlows/my-flow1.xml",
    "type": "FLOW"
    },
    {
    "id":"ddee425f-f259-4012-b799-51e0fa40151a",
    "name": "my-flow2",
    "parentId": "Library/MyFlows",
    "leaf":true,
    "path": "Library/MyFlows/my-flow2.xml",
    "type":"FLOW"
    },
    { "id": "Library/MyOperations",
    "name": "MyOperations",
    "parentId": "Library",
    "leaf":false,
     "path": "Library/MyOperations",
    "type": "FOLDER"
    },
    "id":"17c8bb11-bbd8-4b1b-bfaa-5c3f1ef90051",
    "name": "operation1",
    "parentId":"Library/MyOperations", "leaf":true,
    "path": "Library/MyOperations/my-operation.xml",
    "type": "OPERATION"
    },
    { "id": "Configuration",
    "name": "Configuration",
    "parentId":null,
    "leaf":false,
    "path": "Configuration",
    "type": "FOLDER"
    { "id": "Configuration/Categories",
    "name": "Categories",
    "parentId": "Configuration",
```

```
"leaf":false,
    "path": "Configuration/Categories",
    "type": "FOLDER"
    },
    {
"id":"6a3a17c4-2c84-46c9-bef6-e043433878d6", "name":"my-category",
    "parentId":"Configuration/Categories",
    "leaf":true,
    "path": "Configuration/Categories/my-category.xml",
    "type": "CATEGORY"
    },
    "id":"Configuration/Domain Terms",
    "name": "Domain Terms",
    "parentId": "Configuration",
    "leaf":false,
    "path": "Configuration/Domain Terms",
    "type": "FOLDER"
    },
    {
    "id":"2bc8c8e3-b742-43e5-8038-7c060dc8df77",
    "name": "my-domain-term",
    "parentId": "Configuration/Domain Terms",
    "leaf":true,
    "path": "Configuration/Domain Terms/my-domain-term.xml",
    "type": "DOMAIN_TERM"
]
```

## **Get Content Pack Statistics**

Request: GET /content-packs/statistics

**Description**: Retrieves the content pack usage statistics according to the given request parameters.

#### Notes:

A content pack will be counted if it is actually used by the executed flow (as an operation or subflow). Each content pack will be counted at most once for every execution.

Once an execution ends, it will take 10 to 20 minutes to show up in the statistics.

#### **Request parameters:**

Attribute	Туре	Description	Required
cpNames	List of Strings	The content pack names to retrieve the statistics for. An empty list means all the content packs. Note that the content pack does not have to be currently deployed.	No
months	List of numbers	The months to retrieve the statistics for. An empty list means all months.	No
years	List of numbers	The years to retrieve the statistics for. An empty list means all years.	No

### **Example:**

GET/content-packs/statistics?cpNames=Base,Solutions&months=1,2,3&years=2015

### Response status codes:

Code	Meaning	Returned When
200	OK	The requested content pack statistics was returned.
403	Forbidden	The user who executed this command does not have permission to view or manage content packs.

### Response entity body:

A map containing all of the content pack statistics that match the request.

The first level of the map is the statistics years. Each year is mapped to the different months, and each month contains the statistic element. This statistics element contains the total runs for that year and month and a map of content packs with their total runs.

## Example:

```
"2014":{
  "12":{
    "total": 6500,
    "cps":{
       "Base": 6200,
      "Solutions": 1600,
       "Database": 300
    }
  }
},
"2015":{
    "total": 7000,
    "cps":{
       "Base": 7000,
      "Solutions": 2000,
       "Database": 1300
    }
  },
```

```
"2":{
    "total": 1000,
    "cps":{
        "Base": 950,
        "Solutions": 400
    }
}
```

# **Get Content Pack Changes**

Request: GET /content-packs/{id}/changes

**Description**: Retrieves all deployed entities changes from the last deployment of this content pack.

## Request path variables:

Attribute	Description
id	The requested content pack's id. The id may be acquired by retrieving the list of all content packs and extracting the id of element of the required content pack by its name.

### Example:

GET /content-packs/b32b3a3d-0d7a-4780-85a1-5438987803ef/changes

### Response status codes:

Code	Meaning	Returned When
200	OK	The requested content pack's changes were returned.
403	Forbidden	The user who executed this command does not have permission to view content packs.
404	Not Found	The requested content pack was not found.

## Response entity body:

An array which contains all of the deployed entities changes from the last deployment of this content pack.

Each element in the array represents a change to a deployed entity. The returned array is not ordered.

Attribute	Туре	Description	Comments
id	String	The id of the deployed entity.	
changeType	Predefined Value	The type of change that occurred. Possible values:  ADD: The deployed entity was added.  DEL: The deployed entity was deleted.  MOD: The deployed entity was modified (name changed, moved, xml changed, value changed)	
oldCpName	String	The name of the content pack that the entity belonged to before the last deployment.	Null if the content pack name hasn't changed.
oldPath	String	The path of the entity in the old content pack.	Null if the path has not changed.
currentPath	String	The current path of the entity.	
entityType	Predefined Value	The type of entity that changed. Possible values:  FLOW, OPERATION, CATEGORY, DOMAIN_TERM,  GROUP_ALIAS, ROLE_ALIAS, SCRIPTLET, SELECTION_LIST,  SYSTEM_ACCOUNT, SYSTEM_ EVALUATOR, SYSTEM_FILTER,  SYSTEM_ PROPERTY	
xmlChanged	Boolean	Whether the entity's xml was changed or not.	

### Example

```
[
"id": "c8100970-8044-4d70-abbe-72f1a4ace903",
"changeType":"ADD",
"oldCpName":null,
"oldPath":null,
"currentPath": "Library/cp-filters/Set of filters/ops/op - set of filters TC3
validation.xml",
"entityType":"OPERATION",
"xmlChanged":false},
"id": "e3aac28a-b430-47e9-b285-342fa7e2310f",
"changeType":"DEL",
"oldCpName":null,
"oldPath": "Library/my-flows/delete-this-flow.xml",
"currentPath":null,
"entityType":"FLOW",
"xmlChanged":false
},
"id":"1465b8aa-1ce6-4b2a-a3d3-d6214bd7b025",
"changeType":"MOD",
"oldCpName": "old-cp",
"oldPath": "Library/my-flows/subflows.xml",
"currentPath": "Library/events/Flow with subflows.xml",
"entityType":"FLOW",
"xmlChanged":false
}
]
```

# **Configuration Items**

# **Get a Configuration Item (content)**

Request: GET /config-items/{type}/{path}

**Description**: Returns a Configuration Item, such as a System Account.

## Request path variables:

Attribute	Description
type	The type of the Configuration Item to return. Supported types: domain-terms, group-aliases, selection-lists, system- accounts, system-properties
path	The relative path of the Configuration Item. For example, if the item is stored at Configuration/System Accounts/folder/sa.xml, the relative path is folder/sa. Note: Paths are case-sensitive in Central.

## Example:

GET /config-items/system-accounts/folder1/folder2/sa1

## Response status codes:

Code	Meaning	Returned When
200	Successful (OK)	Successful
403	Forbidden	The user is not allowed to view Configuration Items
404	Not Found	The Configuration Item does not exist, or the given type is not supported.  For System Accounts, this can also mean the user does not have privileges to access this particular item.

## Response body:

• on success, returns a JSON object with the following properties:

Attribute	Description	Туре
type	The Configuration Item type, in the same format as given in the request URI (see above).	Predefined Value
path	The item's relative path, as given in the request URI (see above)	String
name	The item's name	String
value	The item's actual value, as will be used in flow execution. This will be the same as customValue if set, otherwise it will be the same as defaultValue.  • For Domain Terms and Selection Lists, the value is a pipe- delimited collection of values. For example: "First Value Second Value Third Value".  • For System Accounts, the value is formatted as a JSON object with properties username and password (see example below). Note that the server never sends passwords; they are masked as asterisks.	String
defaultValue	The item's default (deployed) value	String
customValue	The item's custom (override) value, which can be set in Central or through REST	String
fullPath	The item's full path in the Content Pack, including the .xml suffix	String
uuid	The item's UUID – will be null if this item is not deployed (or if it is a duplicate)	String

## Example:

```
{
  "type":"system-accounts",
  "path":"folder1/folder2/sa1",
  "name":"sa1",
  "value":"{\"username\":\"admin\",\"password\":\"********\"}",
  "defaultValue":"{\"username\":\"admin\",\"password\":\"********\"}",
  "customValue":null,
  "fullPath":"Configuration/System Accounts/sa1.xml",
  "uuid":"4f32bcb8-969c-470f-9803-f823b72a9436"
}
```

# **Get Configuration Items by type (content)**

Request: GET /config-items/{type}

**Description**: Returns all Configuration Items of the specified type.

## Request path variables:

Attribute	Description
type	The type of the Configuration Item to return.  For details, see Get a Configuration Item (content).

## Example:

GET /config-items/system-accounts

## Response status codes:

Code	Meaning	Returned When
200	Successful (OK)	Successful
403	Forbidden	The user is not allowed to view Configuration Items
404	Not Found	The given type is not supported

## Response body:

On success, returns a JSON array of Configuration Items. The array will be empty if there are no items of the requested type. For the format of each item, see <u>Get a Configuration Item (content)</u>.

# **Get All Configuration Items (content)**

Request: GET /config-items

**Description**: Returns all Configuration Items of the supported types (see Get a Configuration Item (content) for a list of these types).

## Response status codes:

Code	Meaning	Returned When
200	Successful (OK)	Successful
403	Forbidden	The user is not allowed to view Configuration Items

## Response body:

Returns a JSON array of Configuration Items (will be empty if there are none). For the format of each item, see <u>Get a Configuration Item (content).</u>

# Set a Configuration Item's value (content)

Request: PUT /config-items/{type}/{path}

**Description**: Sets (or clears) the custom value of an existing Configuration Item, such as a System Account. If the item has a default (deployed) value, the custom value will override it.

### Request path variables:

Attribute	Description
type	The type of the Configuration Item to return.  For details, see Get a Configuration Item (content).
path	The relative path of the Configuration Item. For details, see Get a Configuration Item (content).

#### Example:

PUT /config-items/system-accounts/folder1/folder2/sa1

#### Request body:

The body must include the new value as a JSON string. To clear the value, put null in the body.

#### **Examples:**

- "some value"
- "some value with \"quotes\" in it"
- null

### Response status codes:

Code	Meaning	Returned When
200	Successful (OK)	Successful
400	Bad Request	The given value is not valid JSON (must be either a string or null), or it is not formatted correctly for this Configuration Item's type
403	Forbidden	The user is not allowed to manage Configuration Items
404	Not Found	The Configuration Item does not exist, or the given type is not supported For System Accounts, this can also mean the user does not have privileges to access this particular item.

**Note**: Some Configuration Item types expect a particular value format. For details, see the response body section in <u>Get a Configuration Item (content)</u>.

### Response body:

• on success: returns the updated Configuration Item. See Get a Configuration Item (content) for details on the object format

# **Delete a Configuration Item (content)**

Request: DELETE /config-items/{type}/{path}

**Description**: Deletes a Configuration Item, such as a System Account. Note that this will fail if the item to delete is currently marked as deployed (in other words, its uuid property is not null).

- To delete a deployed Configuration Item, remove it from the Content Pack and redeploy.
- If you want to clear the override value, see Set a Configuration Item's value (content).

## Request path variables:

Attribute	Description
type	The type of the Configuration Item to return. For details, see Get a Configuration Item (content).
path	The relative path of the Configuration Item. For details, see Get a Configuration Item (content).

### Example:

DELETE /config-items/system-accounts/folder1/folder2/sa1

### Response status codes:

Code	Meaning	Returned When
200	Successful (OK)	Successful
403	Forbidden	The Configuration Item is currently deployed (its uuid property is not null), or the user is not allowed to manage Configuration Items
404	Not Found	The Configuration Item does not exist, or the given type is not supported.
		For System Accounts, this can also mean the user does not have privileges to access this particular item.

### Response body:

On success, returns the deleted Configuration Item. See <a href="Get a Configuration Item">Get a Configuration Item</a> (content) for details on the object format.

# **Get Content Configuration tree**

Request: GET /config-items/tree

**Description**: Returns the content configuration tree.

Example:

GET /config-items/tree

## Response status codes:

Code	Meaning	Returned When
200	Successful (OK)	Successful. If there are no results, the result will be empty.

## Response entity body:

```
"id": "Configuration",
"parentId":null,
"leaf":false,
"path": "Configuration",
"name": "Configuration",
"type": "FOLDER",
"icon":null
},
"id": "Configuration/Group Aliases",
"parentId": "Configuration",
"leaf":false,
"path": "Configuration/Group Aliases",
"name": "Group Aliases",
"type":"FOLDER",
"icon":null
},
"id":"Configuration/Group Aliases/RAS_Operator_Path.xml",
"parentId": "Configuration/Group Aliases",
"leaf":true,
"path": "Configuration/Group Aliases/RAS_Operator_Path.xml",
"name": "RAS_Operator_Path",
"type": "GROUP_ALIAS",
"icon":null,
"workerGroup": "RAS_Operator_Path",
"deployed":true
}
]
```

# **Get Configuration Item Details**

Request: GET /config-items/{type}/{path}?details=true

**Description**: Returns the deployed entity data of a configuration item

Example:

GET /config-items/system-accounts/folder1/folder2/sa1?details=true

## Request path variables:

Attribute	Description
type	The type of the Configuration Item to return. For details, see  Get a Configuration Item (content).
path	The relative path of the Configuration Item. For details, see  Get a Configuration Item (content).

### **Request parameters:**

This API requires the parameter "details=true", otherwise it will be treated as Get a Configuration Item (content). There are no other parameters.

#### Response status codes:

Code	Meaning	Returned When
200	Successful (OK)	The requested path was found.
403	Forbidden	The user is not allowed to view Configuration Items
404	Not Found	The Configuration Item does not exist, or the given type is not supported.  For System Accounts, this can also mean the user does not have privileges to access this particular item

## Response entity body:

```
    on success: Returns a JSON object with the following format:
    "id": "2283acc2-95f0-4cc4-8f45-e5053ace7aaf",
        "name": "some-prop",
        "path": "Configuration/System Properties/some-prop.xml",
        "description": "This is just some property",
        "cpName": "cp-props",
        "version": "10.20.01 "
    }
```

# **Audit**

HP 00 now gives you the option to audit events, so that you can track security breaches. Auditing lets you track actions that took place on Central, such as logins, triggering flows, creating schedules, editing configurations, and so on.

# **Get Audit Configuration**

Request: GET /audit/config

**Description**: Gets the audit configuration.

## Response status codes:

Code	Meaning	Returned When
200	Successful (OK)	The requested contents were returned.
403	Forbidden	The user attempting to execute this command does not have the View Security  Configuration or the Manage Security Configuration permissions.

## Response entity body:

Attribute	Туре	Description	Comment
enabled	Boolean	True when auditing is enabled. False when auditing is disabled.	

## Example:

{"enabled":true}

# **Update Audit Configuration**

Request: PUT /audit/config

**Description**: Updates the audit configuration.

## Request entity body:

Attribute	Туре	Description	Required	Default
enabled	Boolean	True to enable auditing. False to disable auditing.	Yes	

## Example:

{"enabled":true}

## Response status codes:

Code	Meaning	Returned When
200	Successful (OK)	The audit configuration was updated successfully.
400	Bad Request	The data in the request body is invalid.
403	Forbidden	The user attempting to execute this command does not have the Manage Security Configuration permission.

## Response entity body:

Returns the updated audit configuration object.

## Example:

{"enabled":true}

# **Get Audit Records**

Request: GET /audit/records

**Description**: Returns a page of the audit records that were recorded in reverse chronological order.

## **Request parameters:**

Attribute	Туре	Description	Required	Default
sortDescending	Boolean	Whether to sort by descending order. If false – sort by ascending order.	No	true
pageNum	Integer	The number of the returned page. This must be a positive (>0) number.	No	1
pageSize	Integer	The number of records in the returned page. This must be a positive (>0) number.	No	50

## **Example:**

GET /audit/records?sortDescending=false&pageNum=2&pageSize=10

## Response status codes:

Code	Meaning	Returned When
200	Successful (OK)	The requested contents were returned.
400	Bad Request	If any of the arguments are invalid.
403	Forbidden	The user attempting to execute this command does not have the View Audit permission.

## Response entity body:

An array which contains all of the events which were audited and meet the filtering criteria. Each element in the array represents an audited event.

Attribute	Туре	Description	Comment
time	Long	The audit time	
type	Predefined Type	The type of operation being audited.  Possible values: See the <u>Audit Types/Groups</u> table.	
group	Predefined Type	The group to which the operation being audited belongs.  Possible values: See the <u>Audit Types/Groups</u> table.	
subject	String	The user that performed the operation being audited.  If the operation is a general system event, the subject will be the default user name (anonymousUser).	
outcome	Predefined Type	The outcome of the operation being audited. Possible values: Success, Failure and System Error	
data	String	The extra audit data specific to the type of operation being audited.	In JSON key/value format

## Example:

```
[
  {
     "time":1412312016740,
     "type": "AuditConfigurationChange",
     "group":"AuditManagement",
     "subject":"mydomain\myuser2",
     "outcome": "Success",
     "data":"{"enabled":false}"
  },
  {
     "time":1412312016722,
     "type":"InternalUserDelete",
     "group": "Authentication-Authorization",
     "subject": "mydomain\myuser2",
     "outcome": "Success",
     "data":{"usersNames":["admin"]}"
  }
]
```

# **Delete Audit Records**

Request: DELETE /audit/records

**Description**: Delete the audit records according to the request parameters. Returns the number of records that were actually deleted.

## **Request parameters:**

Attribute	Туре	Description	Required	Default
timeBefore	Long	Records of operations that were audited before this time will be purged. In UTC time format.	Yes	
maxAmount	Integer	The maximum amount of records to delete. <b>Note</b> : In some cases the number of records deleted might be slightly larger than the <b>maxAmount</b> that was passed.	No	1000

## Example:

DELETE /audit/records?timeBefore=1387218013000&maxAmount=3000

## Response status codes:

Code	Meaning	Returned When
200	Successful (OK)	The requested contents were deleted.
400	Bad Request	If any of the arguments are invalid.
403	Forbidden	The user attempting to execute this command does not have the Manage Data Cleanup permission

## Response entity body:

• on success: Returns the number of audit records that have been deleted.

 $\textbf{Note:} \ \ \textbf{This number might be higher than the } \textbf{maxAmount} \quad \textbf{parameter that was passed}.$ 

# **Audit Types/Groups**

Туре	Group
CentralStartup	CentralLifecycle
CentralShutdown	CentralLifecycle
AuditConfigurationChange	AuditManagement
AuthenticationFailure	Authentication-Authorization
AuthorizationFailure	Authentication-Authorization
LoginAttempt	Authentication-Authorization
Logout	Authentication-Authorization
AuthenticationConfigurationUpdate	Authentication-Authorization
CaptureCredentialsConfigurationUpdate	Authentication-Authorization
RoleCreate	Authentication-Authorization
RoleUpdate	Authentication-Authorization
RolesDelete	Authentication-Authorization
RoleSetDefault	Authentication-Authorization
LDAPConfigurationCreate	Authentication-Authorization
LDAPConfigurationUpdate	Authentication-Authorization
LDAPConfigurationsDelete	Authentication-Authorization
InternalUserCreate	Authentication-Authorization
InternalUserUpdate	Authentication-Authorization
InternalUsersDelete	Authentication-Authorization
SAMLConfigurationCreate	Authentication-Authorization
SAMLConfigurationUpdate	Authentication-Authorization
SAMLConfigurationDelete	Authentication-Authorization
SSOConfigurationUpdate	Authentication-Authorization
PathEntitlementUpdate	Authentication-Authorization
RunTriggered	Runs
RunStatusChange	Runs
ScheduleCreate	Runs
ScheduleEdit	Runs
SchedulesEnable	Runs
SchedulesDisable	Runs
	•

Туре	Group
SchedulesDelete	Runs
DeploymentProcessCreate	ContentDeployment
ContentUploadToDeploymentProcess	ContentDeployment
ContentRemoveFromDeploymentProcess	ContentDeployment
ContentForDeleteAddToDeploymentProcess	ContentDeployment
DeploymentProcessStart	ContentDeployment
ContentDeployment	ContentDeployment
ContentRollback	ContentDeployment
ContentDelete	ContentDeployment
GroupAliasCreate	ContentConfiguration
GroupAliasUpdate	ContentConfiguration
GroupAliasesDelete	ContentConfiguration
SystemAccountCreate	ContentConfiguration
SystemAccountUpdate	ContentConfiguration
SystemAccountsDelete	ContentConfiguration
ContentConfigurationItemCreate	ContentConfiguration
ContentConfigurationItemUpdate	ContentConfiguration
ContentConfigurationItemDelete	ContentConfiguration
WorkerRegister	TopologyManagement
WorkersDelete	TopologyManagement
WorkerUpdate	TopologyManagement
WorkersUpdate	TopologyManagement
WorkersAssignToGroup	TopologyManagement
WorkersRemoveFromGroup	TopologyManagement
ExternalUrlCreateOrUpdate	TopologyManagement
ExternalUrlDelete	TopologyManagement
SystemConfigurationCreateOrUpdate	SystemConfiguration
SystemConfigurationUpdate	SystemConfiguration
SystemConfigurationDelete	SystemConfiguration

# **LDAP Configuration**

The LDAP API allows you to configure you organization's LDAP.

This enables users to log in with their organizational credentials and for the administrator to map LDAP groups to 00 Roles.

The LDAP API includes a test API to verify configurations are going to be set correctly before saving them.

**Note**: It is recommended to set LDAP configurations when you want to authenticate users and not rely on the internal users feature, which are less secure.

Although with the LDAP API the configurations are set, you should enable the system authentication for them to take place.

In the case both the LDAP configurations and internal users were set, the LDAP settings override the internal user settings, if there is a collision between user IDs.

#### **API supported with multiple LDAPs**

If your organization works with multiple LDAP servers, it is now possible to configure Central to work with all of them. This includes LDAPs with different schemes and from different vendors. For example, you might have an Active Directory (Microsoft LDAP) implementation for one part of the organization and a Sun One (Oracle LDAP) implementation for another part.

# **Get LDAP Configuration by ID**

Request: GET /authns/ldap-config/{id}

**Description**: Retrieves an LDAP configuration according to the specified ID.

## Response status codes:

Code	Meaning	Returned When	
200	Successful (OK)	LDAP was retrieved successful.	
403	Forbidden	User does not have view/manage security configurations permissions.	
404	Not found	The requested LDAP does not exist.	

## Response entity body:

Attribute	Туре	Description
id	String	The ID for the returned LDAP.
type	Predefine d Value	The type of the LDAP. See the <u>LDAP Appendix</u> for more information.
domain	String	The domain of the LDAP.
addresses	An array of Address	The address of the LDAP and other addresses for the case of failover. See the LDAP Appendix for more information.
securedChannel	boolean	True if a secured channel is used (SSL).
enabled	boolean	Whether the returned LDAP is operational.
privilegedUser	String	The DN of a user with search capabilities on the provided User & Group DNs. In case the LDAP type is ACTIVE_DIRECTORY the exact user name will be returned (and not a DN).
privilegedUserPassword	String	Indicates whether a password for the privileged user was provided. "******" appears when a password was set.
groupsDns	String[]	The DNs on which to apply the groups filter for search.
groupsSearchRecursive	boolean	Whether groups search should be recursive.
groupsFilter	String	A search filter to apply on the groups DNs.
usersDns	String[]	The DNs on which to apply the users filter for search.
usersSearchRecursive	boolean	Whether users search should be recursive.
userCommonNameAttribute	String	The attribute of the user which should be used for display purposes.
userEmailAttribute	String	The attribute of the user which contains the mail address.
groupMembershipAttribute	String	In ACTIVE_DIRECTORY type, this represents the attribute of the user which contains the groups. In any other type, it is null.
groupNameAttribute	String	The attribute of the group which contains the group's name used for mapping Roles to Groups.
usersFilter	String	A search filter to apply on the users DNs.
customGroupsAttributesNa mes	String	Attribute names that will be used as groups. Separated by semicolon.

#### Example

```
"id":"72cdc1a7-1005-4800-a412-5e4a9b8f6bec",
"type":"OPEN_DJ",
"domain": "Indigo",
"addresses":[
       {"port":389, "host": "mysite.com"},
       {"port":389, "host": "mysite.com"},
       {"port":3021, "host": "mysite.com"}
"securedChannel":false,
"enabled":true,
"privilegedUser": "uid=user, ou=people, dc=hp, dc=com",
"privilegedUserPassword":"******",
"groupsDns":[
       "ou=products,dc=hp,dc=com"
], "groupsSearchRecursive":true,
"groupsFilter":"(uniqueMember={0})",
"groupNameAttribute":"cn",
"usersFilter":"(&(objectclass=person)(uid={0}))",
"usersDns":[
       "ou=people,dc=hp,dc=com"
], "usersSearchRecursive":true,
"userCommonNameAttribute":"cn",
"userEmailAttribute": "mail",
"groupMembershipAttribute":null
"customGroupsAttributesNames":null
}
```

# **Create a New LDAP Configuration**

Request: POST /authns/ldap-config Description: Creates an LDAP configuration.

#### Response status codes:

Code	Meaning Returned When	
201	Successful (Created) LDAP was successfully created	
400	Bad Request	Client didn't provide the mandatory field or provided some fields with wrong format.
403	Forbidden	User does not have manage security configuration permissions.
409	Conflict	The provided domain already exists.

#### Request body:

Attribute	Туре	Description	Required?	Default value
type	Predefined Value	The type of LDAP. See the LDAP Appendix for more information.	No	OTHER
domain	String	The domain of the LDAP. For Active Directory this must be a real domain that can be bound on. In all other cases any name is suitable.	Yes	
addresses	An array of Address	The address of the LDAP and other addresses for the case of fail-over. See the LDAP Appendix for more information.	Yes	
securedChannel	boolean	True if a secured channel should be used (SSL).	No	False
enabled	boolean	Whether the provided LDAP should be operational.	No	False
privilegedUser	String	The DN of a user with search capabilities on the provided User and Group DNs. In case the LDAP type is ACTIVE_DIRECTORY the exact user name should be provided (and not a DN). If the LDAP allows anonymous search, this field is not required.	No	None
privilegedUserPassword	String	The password of the privileged user.	No	None
groupsDns	String[]	The DNs on which to apply the groups filter for search.	Required for types other than ACTIVE_ DIRECTORY and ALTERNATE_ GROUP	

Attribute	Туре	Description	Required?	Default value
groupsSearchRecursive	boolean	Whether groups search should be recursive	No	False
groupsFilter	String	A search filter to apply on the groups DNs.	Required for types other than ACTIVE_ DIRECTORY and ALTERNATE_ GROUP	
usersDns	String[]	The DNs on which to apply the users filter for search.	Yes	
usersSearchRecursive	boolean	Whether users search should be recursive	No	False
userCommonNameAttribute	String	The attribute of the user which should be used for display purposes.	Yes	
userEmailAttribute	String	The attribute of the user which contains the mail address	No	None
groupMembershipAttribute	String	In ACTIVE_ DIRECTORY type, this represents the attribute of the user which contains the groups. In any other type, it is null.	Required only for ACTIVE_DIRECTORY type.	Mandatory for ACTIVE_ DIRETORY
groupNameAttribute	String	The attribute of the group which contains the group's name used for mapping Roles to Groups.	Required for all types other than ALTERNATE_ GROUP.	
usersFilter	String	A search filter to apply on the users DNs.	Yes	
customGroupsAttributesNames	String	Attribute names that will be used as groups. Separated by semicolon.	Required only for ALTERNATE_ GROUP type	

#### Example:

```
{ "type": "OPEN DJ",
"domain": "MyDomain",
"addresses":[{"host":"mysite.com","port":389}]
"securedChannel":false,
"enabled":true,
"privilegedUser": "uid=user, ou=people, dc=hp, dc=com",
"privilegedUserPassword":"1234",
"groupsDns":[
"ou=products,dc=hp,dc=com"
], "groupsSearchRecursive":true,
"groupsFilter":"(uniqueMember={0})",
"groupNameAttribute":"cn",
"usersFilter":"(&(objectclass=person)(uid={0}))",
"usersDns":["ou=people,dc=hp,dc=com"],
"usersSearchRecursive":true,
"userCommonNameAttribute":"cn",
}
```

#### Response entity body:

- LdapConfig for successful request. See the response entity table in Get LDAP Configurations.
- RestError for unsuccessful response. See the RestError table in the Appendix.

# **Get All LDAP Configurations**

Request: GET /authns/ldap-config

**Description**: Retrieves all the configured LDAPs.

#### Response status codes:

(	Code	Meaning	Returned When
Z	200	OK	LDAPs were retrieved successfully.
4	103	Forbidden	User does not have view/manage security configurations permissions.

#### Response entity body:

An array of LDAP configurations. An empty array if none exists.

Attribute	Туре	Description
id	String	The ID for the returned LDAP.
type	Predefined Value	The type of the LDAP. See the <u>LDAP Appendix</u> for more information.
domain	String	The domain of the LDAP.
addresses	An array of Address	The address of the LDAP and other addresses for the case of failover. See the <u>LDAP Appendix</u> for more information.
securedChannel	boolean	True if a secured channel is used (SSL).
enabled	boolean	Whether the returned LDAP is operational.
privilegedUser	String	The DN of a user with search capabilities on the provided User & Group DNs. In case the LDAP type is ACTIVE_DIRECTORY the exact user name will be returned (and not a DN).
privilegedUserPassword	String	Indicates whether a password for the privileged user was provided. "******* is displayed when a password is set.
groupsDns	String[]	The DNs on which to apply the groups filter for search.
groupsSearchRecursive	boolean	Whether groups search should be recursive.
groupsFilter	String	A search filter to apply on the groups DNs.
usersDns	String[]	The DNs on which to apply the users filter for search.
usersSearchRecursive	boolean	Whether users search should be recursive.
userCommonNameAttribute	String	The attribute of the user which should be used for display purposes.
userEmailAttribute	String	The attribute of the user which contains the mail address.
groupMembershipAttribute	String	In ACTIVE_DIRECTORY type, this represents the attribute of the user which contains the groups. In any other type, it is null.
usersFilter	String	A search filter to apply on the users DNs.
groupNameAttribute	String	The attribute of the group which contains the group's name used for mapping Roles to Groups.

customGroupsAttributesNames	String	Attribute names that will be used as groups. Separated by semicolon.

## **Get Default LDAP**

Request: GET /authns/ldap-config/default

**Description**: Retrieve the default LDAP.

### Response status codes:

Code	Meaning	Returned When
200	OK	LDAPs were retrieved successfully.
403	Forbidden	User does not have read/manage security configuration permissions.
404	Not Found	A default LDAP does not exist.

### Response entity body:

Attribute	Туре	Description
id	String	The ID for the returned LDAP.
type	Predefined Value	The type of the LDAP. See the <u>LDAP Appendix</u> for more information.
domain	String	The domain of the LDAP.
addresses	An array of Address	The address of the LDAP and other addresses for the case of failover. See the LDAP Appendix for more information.
securedChannel	boolean	True if a secured channel is used (SSL).
enabled	boolean	Whether the returned LDAP is operational.
privilegedUser	String	The DN of a user with search capabilities on the provided User & Group DNs. In case the LDAP type is ACTIVE_DIRECTORY the exact user name will be returned (and not a DN).
privilegedUserPassword	String	Indicates whether a password for the privileged user was provided. "******" is displayed when a password is set.
groupsDns	String[]	The DNs on which to apply the groups filter for search.
groupsSearchRecursive	boolean	Whether groups search should be recursive.
groupsFilter	String	A search filter to apply on the groups DNs.
Attribute	Туре	Description
usersDns	String[]	The DNs on which to apply the users filter for search.
usersSearchRecursive	boolean	Whether users search should be recursive.
userCommonNameAttribute	String	The attribute of the user which should be used for display purposes.
userEmailAttribute	String	The attribute of the user which contains the mail address.
groupMembershipAttribute	String	In ACTIVE_DIRECTORY type, this represents the attribute of the user which contains the groups. In any other type, it is null.

Attribute	Туре	Description
customGroupsAttributesNames	String	Attribute names that will be used as groups. Separated by semicolon.
groupNameAttribute	String	The attribute of the group which contains the group's name used for mapping Roles to Groups.
usersFilter	String	A search filter to apply on the users DNs.

# **Delete Default LDAP Marking**

Request: DELETE /authns/ldap-config/default

**Description**: Deletes the default LDAP marking.

**Note**: The LDAP is not deleted.

Code	Meaning	Returned When
204	No Content	No default LDAP marking exists anymore
403	Forbidden	User does not have manage security configuration permissions.

# **Create or Update a Default LDAP Marking**

Request: PUT/authns/ldap-config/default or POST/authns/ldap-config/default

**Description**: Creates or updates default LDAP marking.

#### Request body:

Attribute	Туре	Description	Required?	Default value
id	String	The ID that represents the LDAP to be marked as default	Yes	N/A

#### Example:

{

"id":"72cdc1a7-1005-4800-a412-5e4a9b8f6bec"

}

#### Response status codes:

Code	Meaning	Returned When
200	ОК	The default LDAP was set accordingly. There was a default LDAP before.
201	Created	The default LDAP was set accordingly. There was no default LDAP before.
400	Bad Request	The user did not provide a mandatory attribute, or provided an invalid value, for example, the given ID does not correspond with an existing LDAP configuration.
403	Forbidden	User does not have manage security configuration permissions.
404	Not Found	The provided ID does not relate to some existing LDAP

#### Response entity body:

Attribute	Туре	Description
id	String	The ID for the returned LDAP.
type	Predefined Value	The type of the LDAP. See the <u>LDAP Appendix</u> for more information.
domain	String	The domain of the LDAP.
addresses	An array of Address	The address of the LDAP and other addresses for the case of failover. See the LDAP Appendix for more information.
securedChannel	boolean	True if a secured channel is used (SSL).
enabled	boolean	Whether the returned LDAP is operational.
privilegedUser	String	The DN of a user with search capabilities on the provided User & Group DNs. In case the LDAP type is ACTIVE_DIRECTORY the exact user name will be returned (and not a DN).
privilegedUserPassword	String	Indicates whether a password for the privileged user was provided. Is displayed "******"when a password is set.
groupsDns	String[]	The DNs on which to apply the groups filter for search.
groupsSearchRecursive	boolean	Whether groups search should be recursive.
groupsFilter	String	A search filter to apply on the groups DNs.

Attribute	Туре	Description
usersDns	String[]	The DNs on which to apply the users filter for search.
usersSearchRecursive	boolean	Whether users search should be recursive.
userCommonNameAttribute	String	The attribute of the user which should be used for display purposes.
userEmailAttribute	String	The attribute of the user which contains the mail address.
groupMembershipAttribute	String	In ACTIVE_DIRECTORY type, this represents the attribute of the user which contains the groups. In any other type, it is null.
groupNameAttribute	String	The attribute of the group which contains the group's name used for mapping Roles to Groups.
customGroupsAttributesNames	String	Attribute names that will be used as groups. Separated by semicolon.
usersFilter	String	A search filter to apply on the users DNs.

# **Testing LDAP Configurations**

There are two APIs for testing LDAP configurations:

 $\bullet \ \ \textbf{Request:} \ \textbf{POST /authns/ldap-config/\{id\}/test}\\$ 

 $\textbf{Description} \hbox{: Test an existing LDAP configuration}.$ 

• Request: POST /authns/ldap-config/test

**Description**: Test an ad hoc LDAP configuration.

#### Request body (only for ad hoc API):

Attribute	Туре	Description	Required?	Default value
userName	String	The user to test the provided configurations with.	Yes	
userPassword	String	The password of the user. In case the password is not provided, there will be no authentication attempt.	No	None
type	Predefine d Value	The type of the LDAP. See the <u>LDAP Appendix</u> for more information.	No	OTHER
domain	String	The domain of the LDAP. In case of Active Directory this must be a real domain that can be bind on, in all other cases any name would fit.	Yes	
addresses	An array of Address	The address of the LDAP and other addresses for the case of fail-over.	Yes	See the <u>LDAP</u> <u>Appendix f</u> or more information
securedChannel	boolean	True if a secured channel should be used (SSL)	No	False
privilegedUser	String	The DN of a user with search capabilities on the provided User & Group DNs. In case the LDAP type is ACTIVE_ DIRECTORY the exact user name should be provided (and not a DN). If the LDAP allows anonymous search, this field is not required.	No	None
privilegedUserPassword	String	The password of the privileged user. If the password of the existing LDAP should be used, displayed with asterisk ("*******").  Note: If you decided to provide the password itself, the /authns/ldap- config/test is more suitable. See Ad-hoc Flow Execution.	No	None
groupsDns	String[]	The DNs on which to apply the groups filter for search.	Yes	
groupsSearchRecursive	boolean	Whether groups search should be recursive	No	False
groupsFilter	String	A search filter to apply on the groups DNs	Yes	
usersDns	String[]	The DNs on which to apply the users filter for search.	Yes	
usersSearchRecursive	boolean	Whether users search should be recursive	No	False

Attribute	Туре	Description	Required?	Default value
userCommonNameAttribute	String	The attribute of the user which should be used for display purposes.	Yes	
userEmailAttribute	String	The attribute of the user which contains the mail address	No	None
groupMembershipAttribute	String	In ACTIVE_ DIRECTORY type, this represents the attribute of the user which contains the groups. In any other type, it is null.	No	Mandatory for ACTIVE_DIRETORY
groupNameAttribute	String	The attribute of the group which contains the group's name used for mapping Roles to Groups.	Required for all types other than ALTERNATE_ GROUP	
usersFilter	String	A search filter to apply on the users DNs.	Yes	
enabled	boolean	Whether the returned LDAP is operational	No	False
customGroupsAttributesNames	String	Attribute names that will be used as groups. Separated by semicolon.	Required only for ALTERNATE_ GROUP type	

### Response status codes:

Code	Meaning	Returned When
200	OK	The provided LDAP configurations were legal and a test was performed.
400	Bad Request	The provided configurations were bad or server encountered some error while performing the test.
403	Forbidden	User does not have read/manage security configuration permissions.
404	Not found	The provided LDAP id does not exist.

### Response body:

Attribute	Туре	Description	Comments
authenticated	boolean	Whether or not the user was authenticated.	
groupsNames	String[]	An array with the names of the groups the user belongs to.	
userAttributes	Attribute[]	An array with the attributes of the user.	See the <u>LDAP Appendix</u> for more information.
multipleResults	boolean	Whether or not multiple users with the given name were found.	

• RestError for Bad Request (400 code). See the RestError table for more information.

### **Get LDAP root Details**

Request: POST /authns/ldap-root or PUT /authns/ldap-root

**Description**: Retrieves LDAP root details.

#### Request body:

Attribute	Туре	Description	Required?	Default value
addresses	Address[]	An array of addresses. See the <u>LDAP Appendix</u> for more information.	Yes	
securedChannel	boolean	Whether to establish a secured connection (SSL)	No	False

#### Example:

```
{"addresses":[
{"host":"mydwbld0006g.isr.hp.com","port":389},
{"host":"mydwbld0126g.isr.hp.com","port":3089}
],
"securedChannel":false
}
```

#### Response status codes:

Code	Meaning	Returned When	
200	OK	LDAPs were retrieved successfully	
400	Bad Request	Client provided illegal/incorrect parameters.	

#### Successful response body:

Attribute	Туре	Description	Comments
rootDns	String[]	An array of DNs which represents the LDAProots.	
serverAddress	Address	The address to which 00 successfully connected. See the <u>LDAP</u> <u>Appendix</u> for more information.	
vendorName	String	The name of the vendor of this LDAP	Not all LDAPs support this functionality
vendorVersion	String	The version of this LDAP	Not all LDAPs support this functionality

#### Example:

```
{ "rootDns":[
"dc=mercury,dc=com",
"dc=indigo,dc=com"
], "serverAddress":
{"port":389,"host":"mysite.com"},
"vendorName":"ForgeRock AS.",
"vendorVersion":"OpenDJ 2.6.0"
}
```

• Bad Request (400 Code) response. See the RestError table for more information.

# **Update an Existing LDAP Configuration**

Request: PUT /authns/ldap-config/{ldapId}

**Description**: Update an existing LDAP configuration

#### Request body:

Attribute	Туре	Description	Required?	Default value
type	Predefined Value	The type of LDAP. See the <u>LDAP</u> <u>Appendix</u> for more information.	Yes	
domain	String	The domain of the LDAP. For Active Directory this must be a real domain that can be bound on. In all other cases any name is suitable.	Yes	
addresses	An array of Address	The address of the LDAP and other addresses for the case of fail-over. See the LDAP Appendix for more information.	Yes	
securedChannel	boolean	True if a secured channel should be used (SSL).	No	False
enabled	boolean	Whether the provided LDAP should be operational.	No	False
privilegedUser	String	The DN of a user with search capabilities on the provided User and Group DNs. In case the LDAP type is ACTIVE_DIRECTORY the exact user name should be provided (and not a DN). If the LDAP allows anonymous search, this field is not required.	No	None
privilegedUserPassword	String	The password of the privileged user.	No	None
groupsDns	String[]	The DNs on which to apply the groups filter for search.	Yes	
groupsSearchRecursive	boolean	Whether groups search should be recursive	No	False
groupsFilter	String	A search filter to apply on the groups DNs	Yes	
usersDns	String[]	The DNs on which to apply the users filter for search.	Yes	
usersSearchRecursive	boolean	Whether users search should be recursive	No	False
userCommonNameAttribute	String	The attribute of the user which should be used for display purposes.	Yes	
userEmailAttribute	String	The attribute of the user which contains the mail address	No	None

groupMembershipAttribute	String	In ACTIVE_ DIRECTORY type, this represents the attribute of the user which contains the groups. In any other type, it is null.		Mandatory for ACTIVE_ DIRETORY
--------------------------	--------	--	--	--------------------------------------

#### Response status codes:

Code	Meaning	Returned When
200	Successful	The LDAP configuration was updated successfully.
400	Bad Request	Client didn't provide the mandatory field or provided some fields with wrong format.
403	Forbidden	User does not have manage security configuration permissions.
409	Conflict	The provided domain already exists.

#### Example:

```
{
"type":"SUN_ONE",
"domain":"MyDomain",
"addresses":[{"host":"mysite.com","port":389}],
"securedChannel":false,
"enabled":true,
"privilegedUser":"uid=user,ou=people,dc=hp,dc=com",
"privilegedUserPassword":"1234",
"groupsDns":["ou=products,dc=hp,dc=com"],
"groupsSearchRecursive":true,
"groupsFilter":"(uniqueMember={0})",
"groupNameAttribute":"cn",
"usersFilter":"(&(objectclass=person)(uid={0}))",
"usersDns":["ou=people,dc=hp,dc=com"],
"usersSearchRecursive":true,
"userCommonNameAttribute":"cn"
}
```

## **Workers**

Many deployments can benefit from having more than a single Worker in a specific environment. For example, this could be helpful if you are managing a remote data center in which you need Workers to be able to withstand the action execution load, or simply for high availability of the Workers in that data center. In previous versions, a load balancer would have been required to balance the load between two Workers, which Central would know as a single logical Worker. See the Concepts Guide for more information.

## **Update a Specific Worker**

Request: PUT /workers/{workerId}

**Description**: Update an existing worker.

#### Request path variables:

Attribute	Description
workerId	The ID of the worker to be updated.

#### Request entity body:

The body of this request must include a JSON object with the following format:

```
JSON for the worker
```

```
{
    "groups":[
        "worker_Operator_Path"
    ],
    "active":false
}
```

Code	Meaning	Returned When
200	Successful (OK)	Updated the default role successfully.
403	Forbidden	The user doesn't have Manage Topology permission.
404	Not found	The requested worker is not found.

#### **Get All Workers**

Request: GET /workers

**Description**: Retrieves all the workers.

#### Response status codes:

Code	Meaning	Returned When
200	Successful (OK)	The requested workers were found.
403	Forbidden	The user doesn't have View Topology or Manage Topology permissions.

#### Response entity body:

• on success: Returns a JSON object with the following format:

```
{
   "uuid": "a97e30da-179e-4f19-af93-453c33338f53",
   "installPath":"c:/jenkins/workspace/carmel-demo-deployment/oo/central",
   "os": "Windows Server 2008",
   "jvm":"1.7.0_13",
   "description": "a97e30da-179e-4f19-af93-453c33338f53",
   "dotNetVersion": "4.x", "hostName": "VMCNCDEV41.devlab.ad",
   "groups":[
      "worker_Operator_Path"
   ],
   "active":true,
   "status": "RUNNING"
},
   "uuid":"4440c50e-79d1-45d2-a8dc-94bc42eb9b1f",
   "installPath": "c:\\jenkins\\workspace\\carmel-demo-deployment\\oo\\worker",
   "os": "Windows Server 2008",
   "jvm":"1.7.0_13",
   "description": "4440c50e-79d1-45d2-a8dc-94bc42eb9b1f",
   "dotNetVersion": "4.x", "hostName": "VMCNCDEV41.devlab.ad",
   "groups":[
      "Worker Operator Path"
   ],
   "active":false,
   "status": "RUNNING"
}
```

See the following statuses for more information.

# **Worker Status**

The following are the possible values of the status attribute, which appears in the APIs:

Status	Description
RUNNING	Normal status
IN_RECOVERY	The worker is being recovered, but not finished. Once the recovery is finished it will change the status to <b>RECOVERED</b>
RECOVERED	Once the recovery is finished it will change the status to <b>RECOVERED</b> . If this worker startd again and performs a <b>keepalive</b> to the server it will change to <b>RUNNING</b> . If this worker has permanently stopped it will not change and remain <b>RECOVERED</b> .
FAILED	This is the initial status when the worker is created before <b>keepalive</b> is sent for the first time

# **Get All Workers Groups**

Request: GET /workers-groups

**Description**: Return a list of Workers groups.

#### Response status code:

Code	Meaning	Returned When
200	OK	
403	Forbidden	The user does not have View Topology or Manage Topology permission.

#### Response entity body:

• on success: Returns a JSON array of the Workers Groups with the following format:

```
[
  "RAS_Group_1",
  "RAS_Group_2",
  "RAS_Group_3"
]
```

# **Assign Workers to a Workers Group**

Request: PUT /workers-groups/{name}/workers/{workersUuids}

**Description**: Assign Workers to a group.

#### Request path variables:

Attribute	Description
name	The name of the Workers group to add
WorkersUuids	The workersUuids of the Worker(s) to be added to the group

Code	Meaning	Returned When
204	No Content	
400	Bad Request	
403	Forbidden	The user doesn't have Manage Topology permission.
404	Not Found	The requested worker is not found.

# **Remove Workers from a Workers Group**

Request: DELETE /workers-groups/{name}/workers/{workersUuids}

**Description**: Remove Workers from a Workers Group.

#### Request path variables:

Attribute	Description
name	The name of the Workers Group to remove from
workersUuids	The uuid of the Worker(s) to remove from the group

Code	Meaning	Returned When
204	No Content	
400	Bad Request	
403	Forbidden	The user does not have Manage Topology permission.
404	Not Found	The requested worker is not found or worker group does not exist.

# **Delete a Worker**

Request: DELETE /workers/{workersUuid}

**Description**: Delete workers.

#### Request path variables:

Attribute	Description
workersUuid	List of worker uuids

Code	Meaning	Returned When
204	ОК	No content, workers deleted successfully.
400	Bad Request	When you try to delete a worker that is still running.
403	Forbidden	The user does not have Manage Topology permission.
404	Not Found	The requested worker is not found.

### **Users**

The Users API allows you to retrieve, update, create and delete users.

#### **Create New Internal User**

Request: POST /users

**Description**: Adds a new internal user.

#### Request entity body:

The body of this request must include a JSON object with the following format:

#### JSON for a user with a password and roles

If roles are provided with an empty array, the user is granted with the role that was set as the default.

Note: Do not use the me user name as this is reserved.

#### Response status codes:

Code	Meaning	Returned When
201	Successful (Created)	An internal user was created successfully.
400	Bad Request	When the wrong parameters are entered.
403	Forbidden	The user who executed this command does not have the Manage Security Configuration permission.
409	Conflict	The given username already exists.

#### Response entity body:

• on success: Returns a JSON object of the created Internal User with the following format:

```
{
    "displayName":"mranderson",
    "userId":"mranderson",
    "emails":null,
    "roles":[
        "END_USER",
        "PROMOTER",
        "SYSTEM_ADMIN"
],
    "permissions":null
}
```

## **Update Existing User**

Request: PUT /users/{username}

**Description**: Update an existing internal user

#### Request path variables:

Attribute	Description
username	The name of the internal user to update.

#### Request entity body:

The body of this request must include a JSON object with the following format:

JSON for an Internal User update with both optional and mandatory fields:

```
{
    "password": "12345",
    "roles":[
        {"name":"EVERYONE"},
        {"name":"PROMOTER"}
        ],
        "username": "mranderson"
```

#### Response status codes:

Code	Meaning	Returned When
200	Successful (OK)	Updated the user successfully.
400	Bad Request	
403	Forbidden	The user who executed this command does not have the Manage Security Configuration permission.
404	Not Found	The user to update does not exist.
409	Conflict	Trying to rename a user to a name that already exists.

#### Response entity body:

• on success: Returns a JSON object of the updated internal user.

```
{
    "displayName":"mranderson",
    "userId":"mranderson",
    "emails":null,
    "roles":[
        "END_USER",
        "PROMOTER",
        "SYSTEM_ADMIN"
],
    "permissions":null
}
```

## **Delete an Internal User**

Request: DELETE /users/{userNames}

**Description**: Deletes users according to a specific list of user names.

#### Request path variables:

Attribute	Description	Required
userNames	The names of internal users to delete.	Yes

#### Response status codes:

Code	Meaning	Returned When
200	Successful (OK)	The request was finish with success.
403	Forbidden	The user who executed this command does not have the Manage Security Configuration permission.

**Note**: A logged in user cannot delete their own internal user account. In this case the response status will be 200 OK and in the response body the result will be **FORBIDDEN**.

#### **Response Body:**

A map containing the user Ids as keys and the delete result as values. The values are predefined values: SUCCESS, FORBIDDEN, NOT\_FOUND.

#### Example:

```
{
  userName1: "FORBIDDEN",
  userName2: "SUCCESS",
  userName3: "NOT_FOUND"
}
```

### **Get Users**

Request: GET /users?domain=internal

**Description**: Retrieves users

### Request parameters:

Attribute	Description	Default Value	Required
domain	The location from which the user's provider should be retrieved. Internal stands for internal users.	No	Yes

#### Response status codes:

Code	Meaning	Returned When
200	Successful (OK)	Returned the requested users list.
403	Forbidden	The user does not have View Security Configuration or Manage Security Configuration permission.

#### Response entity body:

```
{
      "displayName": "admin",
      "userId":"admin",
      "emails":null,
      "roles":[
          "ADMIN"
      ],
      "permissions":null
   },
      "displayName": "mranderson",
      "userId": "mranderson",
      "emails":null,
      "roles":[
         "END_USER"
      ],
       "permissions":null
   },
   {
      "displayName": "rothjohn",
      "userId":"rothjohn",
      "emails":null,
      "roles":[
          "EVERYONE"
      "permissions":null
]
```

## **Get Session's User**

Request: GET /users/me

**Description**: Retrieves this session's user.

#### Response status codes:

Code	Meaning	Returned When
200	Successful (OK)	The session's user was returned.

#### Response entity body:

```
"displayName": "admin",
   "userId": "admin",
   "emails":null,
   "roles":[
      "ADMIN"
   ],
   "permissions":[
      "cpManage", "cpRead",
      "topologyManage",
      "flowPermissionManage",
      "topologyRead",
      "securityConfigManage",
      "securityConfigRead",
      "systemSettingsRead",
      "systemSettingsManage",
      "scheduleManage",
      "scheduleRead",
      "configurationItemManage",
      "configurationItemRead",
      "othersRunsManage"
}
```

# LW SSO

The LW SSO API allows you to configure LW SSO.

## **Get LW SSO Configuration**

Request: GET /authns/lwsso-config

**Description**: Retrieves the lightweight SSO configuration.

#### Response status codes:

Code	Meaning	Returned When
200	Successful (OK)	The LWSSO configuration was returned.
403	Forbidden	The user does not have View Security Configuration or Manage Security Configuration permission.

#### Response entity body:

## **Update LW SSO configuration**

Request: PUT /authns/lwsso-config

**Description**: Updates the lightweight SSO configuration.

#### Request entity body:

The body of this request must include a JSON object with the following format (some properties are optional):

**Note:** The **initString** must be at least 12 characters long.

#### Response status codes:

Code	Meaning	Returned When
200	Successful (OK)	Updated the LW SSO configurations successfully.
400	Bad Request	
403	Forbidden	The user does not have Manage Security Configuration permission.

#### Response entity body:

• **on success:** Returns a JSON object of the saved configurations.

# **Authentication**

The Authentication API allows to enable and disable user authentication.

# **Get Authentication Configurations**

Request: GET /authns

**Description**: Retrieves the authentication status

#### Response status codes:

Code	Meaning	Returned When
200	Successful (OK)	The authentication status we returned

### Response entity body:

```
{
    "enable":true,
    "domains":[
    "Internal"
    ]
}
```

# **Update Authentication Configurations**

Request: PUT /authns

**Description**: Updates the authentication configurations.

### Request body:

```
{
"enable":true
}
```

Code	Meaning	Returned When
204	Successful (no-content)	The authentication configuration were updated.
403	Forbidden	The user does not have Manage Security Configuration permission.
404	Not Found	The specified path was not found.

### Roles

The Roles API allows you to configure roles.

## **Get Specified Role**

Request: GET /roles/{roleName}

**Description**: Retrieves a role according to the specified role name.

#### Request path variables:

Attribute	Description
roleName	The name of the required role.

#### Response status codes:

Code	Meaning	Returned When
200	Successful (OK)	The requested role was found.
403	Forbidden	The user does not have View Security Configuration or Manage Security Configuration permission.
404	Not Found	The requested role was not found.

#### Response entity body:

], "groupsNames":[

}

```
{
   "name": "ADMINISTRATOR",
   "description": "Administration Role",
   "permissions":[
          "flowPermissionManage",
          "cpManage",
          "dashboardRead",
          "configurationItemRead",
          "cpRead",
          "configurationItemManage",
          "scheduleManage",
          "systemSettingsManage",
          "scheduleRead",
          "securityConfigRead",
          "topologyRead",
          "flowDebug",
          "securityConfigManage",
          "topologyManage",
          "systemSettingsRead",
          "othersRunsManage"
```

• on success: Returns a JSON object with the following format:

groupsNames attribute refers to the LDAP groups mapping. An empty array indicates that there is no mapping to any LDAP group.

### **Get All Roles**

Request: GET /roles

**Description**: Retrieves all the existing roles.

#### Response status codes:

Code	Meaning	Returned When
200	Successful (OK)	The requested roles were found.
403	Forbidden	The user doesn't have View Security Configuration or Manage Security Configuration permission.

#### Response entity body:

```
"name": "ADMINISTRATOR",
      "permissions":[
         "securityConfigRead",
         "cpRead",
         "topologyManage",
         "securityConfigManage",
         "configurationItemRead",
         "scheduleManage",
         "topologyRead",
         "othersRunsManage",
         "configurationItemManage",
         "systemSettingsManage",
         "flowPermissionManage",
         "cpManage",
         "scheduleRead",
         "systemSettingsRead"
         ],
      "groupsNames":[],
      "description": "Administration Role"
   },
      "name": "EVERYBODY",
"permissions":[],
```

```
"groupsNames":[],
       "description": "Everybody Role"
    },
    {
       "name": "PROMOTER",
       "permissions":[
          "configurationItemManage",
          "cpRead",
          "configurationItemRead",
          "flowPermissionManage",
          "cpManage"
          ],
        "groupsNames":[],
       "description": "Promoter Role"
    },
    {
       "name": "SYSTEM_ADMIN",
       "permissions":[
          "securityConfigRead",
          "topologyRead",
          "systemSettingsManage",
          "topologyManage",
          "securityConfigManage",
          "systemSettingsRead"
       ],
       "groupsNames":[],
       "description": "System Administrator Role"
    },
       "name": "END_USER",
       "permissions":[],
       "groupsNames":[],
       "description": "End User Role"
    }
]
```

#### **Create New Role**

Request: POST /roles

**Description**: Adds a new role Request entity body:

The body of this request must include a JSON object with the following format:

JSON for a role configuration with both optional and mandatory fields:

description and groupsNames are optional.

The groups Names refers to the LDAP groups that should be mapped to this role.

#### Response status codes:

Code	Meaning	Returned When
201	Successful (Created)	A new role was created.
400	Bad Request	The data in the body is incorrect.
403	Forbidden	The user does not have Manage Security Configuration permission.
409	Conflict	When the user tries to add a role which is already exists.

#### Response entity body:

• on success: Returns a JSON object of the created role with the following format:

```
"name": "Super Power",
   "description": "An all permissions role!",
    "permissions":[
       "flowPermissionManage",
       "cpManage",
       "dashboardRead",
       "configurationItemRead",
       "cpRead",
       "configurationItemManage",
       "scheduleManage",
       "systemSettingsManage",
       "scheduleRead",
       "securityConfigRead",
       "topologyRead", "flowDebug",
       "securityConfigManage",
       "topologyManage",
       "systemSettingsRead",
       "othersRunsManage"
                ],
   "groupsNames":[
      "Super Group"
}
```

## **Update an Existing Role**

Request: PUT /roles/{roleName}

Description: Update an existing role

#### Request path variables:

Attribute	Description
roleName	The name of the role to update.

#### Request entity body:

The body of this request must include a JSON object with the following format:

JSON for a Role update with both optional and mandatory fields:

```
"description":"Not super power anymore",
"groupsNames":[
    "Not Super Group"
],
"name":"Not Super Power",
"permissions":[
    "othersRunsManage",
    "flowPermissionManage",
    "securityConfigRead",
    "securityConfigManage"
]
}
```

#### Response status codes:

Code	Meaning	Returned When
200	Successful (OK)	Updated the role successfully.
400	Bad Request	The JSON body is incorrect.
403	Forbidden	The user does not have Manage Security Configuration permission.
404	Not Found	When the role does not exist.

#### Response entity body:

}

• on success: Returns a JSON object of the updated internal user.

```
"description":"Not super power anymore", "groupsNames":[
   "Not Super Group"
],
   "name":"Not Super
Power",
   "permissions":[
       "othersRunsManage",
       "flowPermissionManage",
       "securityConfigRead",
       "securityConfigManage"
]
```

## **Delete a Role**

Request: DELETE /roles/{roleName}

**Description**: Deletes a role according to the specified role name.

#### Request path variables:

Attribute	Description
roleName	The identifier of the role name to delete.

Code	Meaning	Returned When
204	Successful (no-content)	The role was deleted successfully.
403	Forbidden	The user does not have Manage Security Configuration permission.
404	Not found	

## **Get the Default Role**

Request: GET /roles/default-name Description: Retrieves the default role.

### Response status codes:

Code	Meaning	Returned When
200	Successful (OK)	The default role found.
403	Forbidden	The user does not have View Security Configuration or Manage Security Configuration permission.

### Response entity body:

• on success: Returns a JSON object with the following format:

{"defaultRole":"EVERYBODY"}

defaultRole attribute maps between the default role and an existing one.

## **Update the Default Role**

Request: PUT /roles/default-name

**Description**: Update an existing role.

### Request entity body:

The body of this request must include a JSON object with the following format:

{"defaultRole": "PROMOTER"}

### Response status codes:

Code	Meaning	Returned When
200	Successful (OK)	Updated the default role successfully.
400	Bad Request	No such role
403	Forbidden	The user does not have the <b>Manage Security Configuration</b> permission.

#### Response entity body:

• on success: Returns a JSON object of the updated default role.

```
{
  "defaultRole":"PROMOTER"
}
```

## **Get Entitlements Per Path and Roles**

Request: GET /roles/{rolesNames}/entitlements/{path}

**Description**: Retrieves the entitlements for the requested roles and path.

#### Example:

GET /roles/ADMINISTRATOR, EVERYBODY, PROMOTER/entitlements/Library/Flows/flow.xml

#### Request path variables:

Attribute	Description
rolesNames	The roles for which the entitlements are requested.
Path	The full path of the resource, including .xml.  Note: The "/" in the path must not be encoded.

#### Response status codes:

Code	Meaning	Returned When
200	Successful (OK)	The requested entitlements were found.
400	Bad request	
403	Forbidden	The user does not have <b>Manage Content Permissions</b> permission.
404	Not Found	The requested path was not found.

### Response entity body:

• on success: Returns a JSON object with the following format:

```
{
   "ADMINISTRATOR":[ "RUN",
        "VIEW"
], "EVERYBODY":[
], "END_USER":[
], "SYSTEM_ADMIN":[
], "PROMOTER":[
        "RUN",
        "VIEW"
]
```

**Note**: Existing entitlements are:

- RUN run flow,
- VIEW view flow,
- VIEW\_EXECUTE view and use system account.

## **Update Path Entitlement Per Role**

Request PUT /roles/{roleName}/entitlements/{path}

**Description**: Update the entitlements of the requested role and path. The path can be both a flow and configuration item. The privileges for flows are RUN and VIEW, and for configuration items, VIEW\_EXECUTE.

#### Example:

PUT /roles/SYSTEM\_ADMIN/entitlements/Library/cp-parallel

#### Request path variables:

Attribute	Description
roleName	The role for which the entitlements are impact.
Path	The full path of the resource, including .xml.  Note: the "/" in the path must not be encoded.

#### Request entity body:

The body of this request must include a JSON object with the following format:

JSON for an entitlement path update with both optional and mandatory fields:

```
{
    "privileges":[
        "VIEW",
        "RUN"
],
    "isRecursive":true
}
```

**Note**: The default value for isRecursive is false.

#### Response status codes:

Code	Meaning	Returned When
200	Successful (OK)	Updated the role successfully.
400	Bad Request	The request contains the wrong data, for example, no existing privileges.
403	Forbidden	The user does not have <b>Manage Content Permissions</b> permision.
404	Not found	The specified path was not found.

#### Response entity body:

• on success: Returns a JSON object of the updated path entitlement on the role.

```
{
    "privileges":[
        "VIEW",
        "RUN"
    ],
    "isRecursive":true
}
```

# **System Information and Settings**

## **Create a System Configuration Item**

Request: POST /config

**Description**: Creates a system configuration item.

#### Request entity body:

The body of this request needs to include a JSON object with the following format:

#### Response status codes:

Code	Meaning	Returned When
201	Created	A system configuration item was created successfully.
403	Forbidden	The user does not have Manage System Settings permission.
409	Conflict	The system configuration item is already exists.

#### Response entity body:

• on success: Returns a JSON object of the created system configuration item with the following format:

```
{
    "id": "1179648",
    "key":"myKey",
    "value":"value"
}
```

In addition, a location header containing a URI to retrieve the created system configuration item:

/config/myKey

# **Get All System Configuration Items**

Request: GET /config

**Description**: Retrieves all system configuration items.

### Response status codes:

Code	Meaning	Returned When
200	ОК	All existing system configuration items were retrieved.
403	Forbidden	The user does not have View System Settings or Manage System Settings permission.

#### Response entity body:

• on success: Returns a JSON object with the following format:

```
{
    "key 1":"value 1",
    "key 2":" value 2",
    ...
    "key n":" value n"
}
```

# **Get a System Configuration Item**

Request: GET /config/{key}

**Description**: Retrieves a system configuration item by key.

### Request path variables:

Attribute	Description
key	The key of the requested system configuration item.

#### Response status codes:

Code	Meaning	Returned When
200	ОК	The requested system configuration item was retrieved successfully.
403	Forbidden	The user does not have View System Settings or Manage System Settings permission.
404	Not Found	No system configuration was retrieved.

#### Response entity body:

• on success: Returns a JSON string with the value of the requested system configuration item.

## **Update System Configuration Item**

Request: PUT /config/{key}

**Description**: Updates an existing system configuration item.

### Request path variables:

Attribute	Description
key	The key of the system configuration item to update.

#### Request entity body:

The body of this request needs to include the new value of the system configuration item, as plain text (no JSON encoding).

### Response status codes:

Code	Meaning	Returned When
202	Accepted	The system configuration item was updated successfully.
403	Forbidden	The user does not have Manage System Settings permission.
404	Not Found	The requested system configuration item was not found.

### Response entity body:

• on success: Returns a JSON value of the updated configuration item's ID.

## **Get Database Usage Statistics**

#### Request: GET /db-statistics

Description: Retrieves the HP 00 database usage statistics (in MB) according to the given request parameters.

**Note**: Database usage represents the sum of database segments/pages in use by HP 00. It does not reflect the overall "size-on-disk" and/or database transaction log.

#### Request parameters:

Attribute	Туре	Description	Required	Default
months	List of numbers	The months to retrieve the statistics for. An empty list means all months.	No	false
years	List of numbers	The years to retrieve the statistics for. An empty list means all years.	No	false

#### Example:

GET/db-statistics?months=1,2,3&years=2015

#### Response status codes:

Code	Meaning	Returned When
200	OK	The requested database usage statistics was returned.
403	Forbidden	The user who executed this command does not have permission for Manage cleanup data or to view or manage system settings.

#### Response entity body:

An object containing two fields: lastUpdate, which represents the last time the database size was checked, and data, which is a map containing all of the database statistics that match the request.

The first level of the map is the statistics years. Each year is mapped to the different months, and each month is mapped to the different days. Each day contains the statistics element. This statistics element contains the total usage of the database, the debugger usage, the execution usage and the audit usage for that time (in MB).

#### Example:

```
{
      "lastUpdate":1182139200000,
      "data":
          "2014":{
            "12":{
"31": {
                 "totalUsage": 3,
                 "executionUsage": 0,
                 "debuggerUsage": 0,
                 "auditUsage": 0
            }
           "2015":{
             "1":{
                 "totalUsage": 1050,
                 "executionUsage": 568,
                 "debuggerUsage": 150,
                 "auditUsage": 0
              },
"2": {
                 "totalUsage": 3,
                 "executionUsage": 756,
                 "debuggerUsage": 150,
                 "auditUsage": 3
              }
            },
       }
    }
```

## **Get System Log Level**

Request: GET /loglevel

**Description**: Retrieves the system default run log level (persistence level).

Example: GET/loglevel Response status codes:

Code	Meaning	Returned When
200	ОК	The requested log level was returned.
403	Forbidden	The user does not have the permission View System Settings or Manage System Settings

### Response entity body:

• On success: Returns a quoted JSON string of the system log level.

Possible values: STANDARD, EXTENDED

Example:

"STANDARD"

## **Update System Log Level**

Request: PUT /loglevel

**Description**: Updates the system default run log level (persistence level).

Example: PUT /loglevel

Request entity body:

The body of this request must include one of the predefined values (quoted JSON string): STANDARD, EXTENDED.

Example:

"STANDARD"

Code	Meaning	Returned When
204	No Content	The requested log level was updated successfully.
400	Bad Request	The provided log level does not match the predefined values (Case sensitive).
403	Forbidden	The user does not have the permission Manage System Settings

## **Install License from file**

Request: PUT /licensing/file

**Description:** Install and replace the current license of 00 (file).

Expected header: Content-Type: multipart/form-data

Code	Meaning	Returned When	
200	ОК	The license successfully installed.	
400	Bad Request	The user provided an invalid license file.	
403	Forbidden	User does not have the system manage permission.	

# **Install License from key**

Request: PUT /licensing/key

**Description**: Install and replace the current license of 00 (license key).

Expected header: Content-Type : application/json

Code	Meaning	Returned When		
200	OK	The license successfully installed.		
400	Bad Request	The user provided an invalid license file.		
403	Forbidden	User does not have the system manage permission.		

## **Get General Setting by Key**

Request: GET /general-settings/{key}

**Description**: Returns the value of the requested general setting. The following keys are allowed:

- masthead.extra.title
- roi.description
- system.level.flow.timeout

#### Example:

 ${\tt GET\ /general-settings/system.level.flow.timeout}$ 

Code	Meaning	Returned When
200	Successful (OK)	Request is successful and the value is returned.
404	Not Found	Requested key is not a general settings key and cannot be found.

## **Get HP 00 Version**

Request: GET /version

**Description**: Retrieves information about the HP 00 version.

### Response entity body:

}

• on success: Returns a JSON object with the HP 00 version information:
{
 version: "10.20",
 revision: "61583",
 build ID: "2014-11-02\_15-03-32",
 build number: "8",
 build job name: "branch-product

# **Appendix**

## **LDAP**

#### Address:

Attribute	Туре	Description	Comments
host	String	The IP or HOST name of the LDAP	
port	int	The port of the LDAP	

#### Attribute:

Attribute Type		Description	Comments
name	String	The attribute name	
value	String	The attribute value	

### LDAP Type:

Includes one of the following strings:

- ACTIVE\_DIRECTORY
- SUN\_ONE
- E\_DIRECTORY
- OPEN\_DJ
- OPEN\_LDAP
- OTHER
- ALTERNATE\_GROUP

## **General**

### RestError

Attribute	Туре	Description	Comments
message	String	A localized description of an error that occurred.	
Message can be presented to the end user.			