HP Anywhere

Windows

Software Version: 10.01

HP Anywhere Architecture for Developers

Document Release Date: May 12, 2013

Software Release Date: May 2013



Legal Notices

Warranty

The only warranties for HP products and services are set forth in the express warranty statements accompanying such products and services. Nothing herein should be construed as constituting an additional warranty. HP shall not be liable for technical or editorial errors or omissions contained herein.

The information contained herein is subject to change without notice.

Restricted Rights Legend

Confidential computer software. Valid license from HP required for possession, use or copying. Consistent with FAR 12.211 and 12.212, Commercial Computer Software, Computer Software Documentation, and Technical Data for Commercial Items are licensed to the U.S. Government under vendor's standard commercial license.

Copyright Notice

© Copyright 2012 - 2013 Hewlett-Packard Development Company, L.P.

Trademark Notices

Adobe® is a trademark of Adobe Systems Incorporated.

Microsoft® and Windows® are U.S. registered trademarks of Microsoft Corporation.

UNIX® is a registered trademark of The Open Group.

Documentation Updates

The title page of this document contains the following identifying information:

- Software Version number, which indicates the software version.
- Document Release Date, which changes each time the document is updated.
- Software Release Date, which indicates the release date of this version of the software.

To check for recent updates or to verify that you are using the most recent edition of a document, go to:

http://h20230.www2.hp.com/selfsolve/manuals

This site requires that you register for an HP Passport and sign in. To register for an HP Passport ID, go to:

http://h20229.www2.hp.com/passport-registration.html

Or click the New users - please register link on the HP Passport login page.

You will also receive updated or new editions if you subscribe to the appropriate product support service. Contact your HP sales representative for details.

Support

Visit the HP Software Support Online web site at:

http://www.hp.com/go/hpsoftwaresupport

This web site provides contact information and details about the products, services, and support that HP Software offers.

HP Software online support provides customer self-solve capabilities. It provides a fast and efficient way to access interactive technical support tools needed to manage your business. As a valued support customer, you can benefit by using the support web site to:

- Search for knowledge documents of interest
- Submit and track support cases and enhancement requests
- Download software patches
- Manage support contracts
- Look up HP support contacts
- Review information about available services
- Enter into discussions with other software customers
- Research and register for software training

Most of the support areas require that you register as an HP Passport user and sign in. Many also require a support contract. To register for an HP Passport ID, go to:

http://h20229.www2.hp.com/passport-registration.html

To find more information about access levels, go to:

http://h20230.www2.hp.com/new_access_levels.jsp

Contents

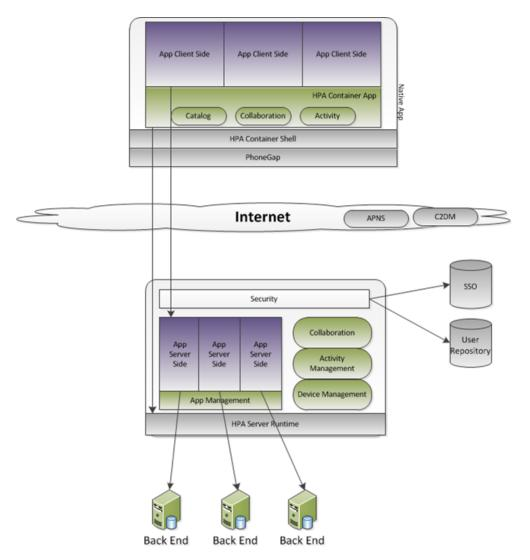
HP Anywhere Architecture for Developers	1
Contents	5
HP Anywhere Architecture for Developers	7
Client Side	8
Cloud Services	8
Server Side	8
HP Anywhere Flow	9

HP Anywhere Architecture for Developers Contents

HP Anywhere Architecture for Developers

HP Anywhere is a container-based platform that enables you to:

- Develop modern, client-side HTML5 SPAs (Single Page Apps). You can use HP Anywhere client JavaScript APIs that expose native device capabilities (camera, GPS, and so on) to develop your apps.
- Develop server-side proxies in Java that connect the client side to the enterprise backends. You
 can use HP Anywhere server-side APIs to obtain access to security, collaboration, and activity
 services.



HP Anywhere architecture comprises:

Client Side

HP Anywhere is a cross-form factor native application for android and iOS devices. It uses PhoneGap to run on all of these permutations. The HP Anywhere container shell, which is part of HP Anywhere, runs content that is loaded from the HP Anywhere server via the internet.

The HP Anywhere container application contains the HP Anywhere application (containing navigation, the My Apps screen, the catalog, collaboration areas, and so on).

When a user opens an app, the HP Anywhere container application launches the client side of that app, opening it within a contained iframe.

You can use any Web UI framework when developing an app. Each iframe has a source URL pointing to the relative path for the app's server side.

After the app user interface opens, the included API performs REST calls to the app's backend.

Cloud Services

HP Anywhere uses APNS (Apple Push Notification Service) and C2DM (Google Cloud 2 Device Messaging) to push notifications to client devices.

Server Side

The server-side Web container (Tomcat) runs both the HP Anywhere runtime server and the apps.

The HP Anywhere server side handles:

- security management
- app management
- collaboration
- the HP Anywhere application
- other services consumed by the apps

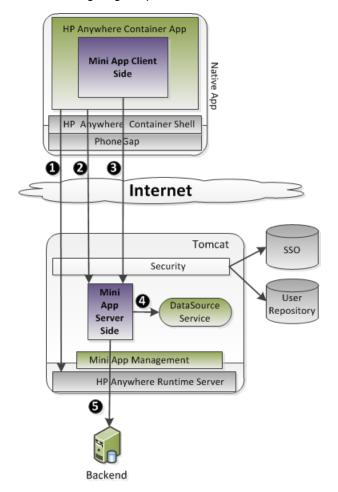
Apps—Server Side

A WAR file contains the entire app:

- Static content
- Services, that serve as a proxy to the backend and handle data (requests and responses) in realtime

HP Anywhere Flow

The following diagram provides an overview of the HP Anywhere flow:

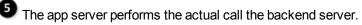


The HP Anywhere container application logs into the HP Anywhere runtime server using a security token. Authorization may be provided using SSO or basic authentication.

2 The HP Anywhere client opens an iframe and loads the static content from the app server.

Interapp client calls the server-side backend.

The app server resolves the backend address using a data source service.



4



